

## About the organisation



Central Square Foundation (CSF) is a non-profit organisation working towards ensuring quality school education for all children in India. Since 2012, CSF has partnered with the government, the private sector, non-profit organisations, and other ecosystem stakeholders to improve the learning outcomes of children, especially from low-income communities. CSF is driven by its mission to enable the school education system to adopt solutions that are scalable, sustainable and effective so that all children get equal access to opportunities needed for leading a better life.

To learn more, please visit <a href="http://www.centralsquarefoundation.org/">http://www.centralsquarefoundation.org/</a>

Disclaimer: We have made every effort to ensure that the information provided in this case study is correct and complete as of 3<sup>rd</sup> August, 2020. No part of this study should be considered an official position of the Government of India, respective state governments or their allied agencies and departments.



From the new National Education Policy (NEP) 2020 to India's plans to appear for PISA in 2022, this is a big moment for the country on the education front. The next few steps will be crucial for the learners of today and tomorrow; research and evidence should inform the tools and metrics that will be used to improve the quality of education.

Based on emerging trends, available evidence, and recent policy developments, this report provides a holistic view of the school education system in India. We at CSF developed this report to fill the need of a one-stop source on school education that collates and analyses relevant resources. It aims to be a ready reckoner for policymakers, researchers, philanthropists and practitioners among other stakeholders associated with the sector.




Founder Chairman
Central Square Foundation

We were working on this report when India went under lockdown to limit the spread of the novel coronavirus. Schools were no exception to the lockdown, and imparting education in these circumstances became a pressing concern. Everyone from the governments to parents turned to tech-enabled resources for continued learning — the crisis was a sputnik moment for EdTech. The report dives into the EdTech initiatives implemented at scale by some state governments which can be useful to assess how appropriate EdTech solutions can be deployed and integrated in schools in the long run.

The report also looks at how setting up of an independent regulatory body for assessment and accreditation of private schools, as suggested in the NEP 2020, can help create an enabling environment for these schools. After all, we will truly achieve our aspirations only if learning outcomes among students attending private schools improve too.

Today's children will join the workforce in 2030, and to reap the benefits of the demographic dividend then, all stakeholders need to start working together to accomplish the common goal of improved student learning.





## **Education Data and Trends**

- Introduction
- Rural vs. Urban
- Government vs. Private
- Learning Outcomes
- Budgets



## **Policy Highlights and Initiatives**

- National Education Policy and other developments
- Government initiatives in school education
- ▶ Education in the times of COVID-19





## List of abbreviations

**AEC:** Adult Education Centre

**ASER:** Annual State of Education Report

**AWC:** Anganwadi Centre **BEO:** Block Education Officer **BRC:** Block Resource Centres

**CBSE:** Central Board of Secondary Education

**CRC:** Cluster Resource Centres **DCF:** Data Collection Form

**DIET:** District Institute of Education and Training

**DIKSHA:** Digital Infrastructure for Knowledge Sharing

**ECCE:** Early Childhood Care and Education

**ETB:** Energised Textbooks

FLN: Foundational Literacy and Numeracy

**GDP:** Gross Domestic Product **GER:** Gross Enrolment Ratio

**GSDP:** Gross State Domestic Product

**KRP:** Key Resource Persons

MHRD: Ministry of Human Resource Development

MIS: Management Information System

**MOE:** Ministry of Education

**NAS:** National Achievement Survey

NCERT: National Council of Educational Research and Teaching

NCF: National Curriculum Framework

NCTE: National Council for Teacher Education

**NEP:** National Education Policy, 2020 **NGO:** Non-government Organisation

NIEPA: National Institute of Educational Planning and Administration

NISHTHA: National Initiative for School Heads and Teachers' Holistic Advancement

**OBC:** Other Backward Communities **PGI:** Performance Grading Index

PISA: Programme for International Student Assessment (PISA)

**pp:** percentage point **PTR:** Pupil Teacher Ratio

RTE: Right of Children to Free and Compulsory Education

**SC:** Scheduled Castes

SCERT: State Council of Educational Research and Training

**SEQI:** School Education Quality Index

**SEZ:** Special Education Zones

**SMC:** School Management Committees

SSA: Sarva Shiksha Abhiyan

**SSSA:** State School Standards Authority

**ST:** Scheduled Tribes

**UDISE:** Unified District Information System for Education

**URG:** Under Represented Groups







Trends in number of schools, students and teachers



Share of management types and rural-urban variation



Learning outcomes



Budget expenditure



The intent is to provide a ready reference to data enthusiasts in the school education sector. Reference period of data analysis ranges between 2013 and 2018, data sources on the next slide.



## **Data Sources and Reports**

- UDISE<sup>1</sup> 2013 to 2018
- Education Statistics at a Glance 2005-06, 2015-16
- Economic Survey of India
- NAS 2017
- ASER 2018
- Union Budget 2013-14 to 2019-20

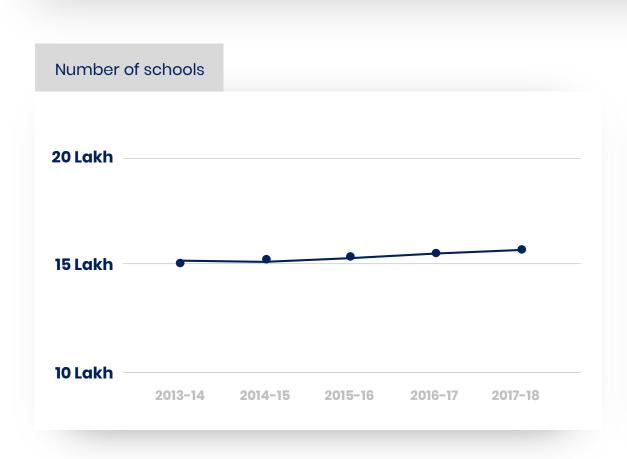


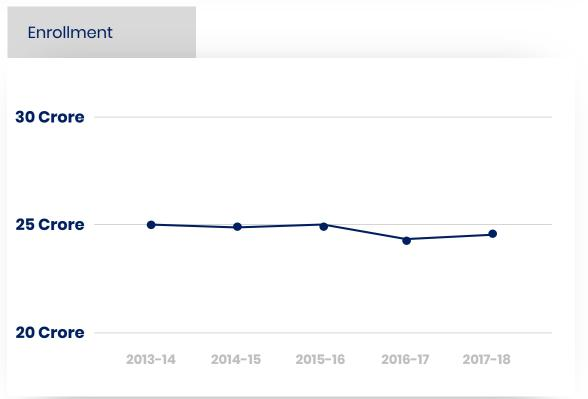




## India, with 25 crore children enrolled in 15 lakh schools, has the largest school education system globally

This figure has remained fairly consistent in the period between 2013 and 2018







## Half of India's school going population is in primary grades

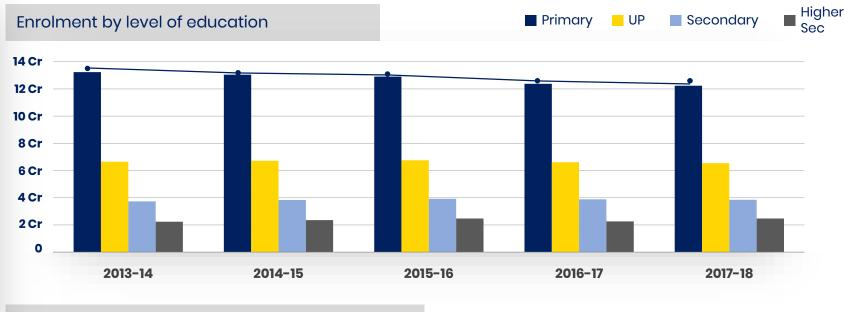
Enrolment by level of education (2017-18)

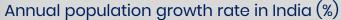


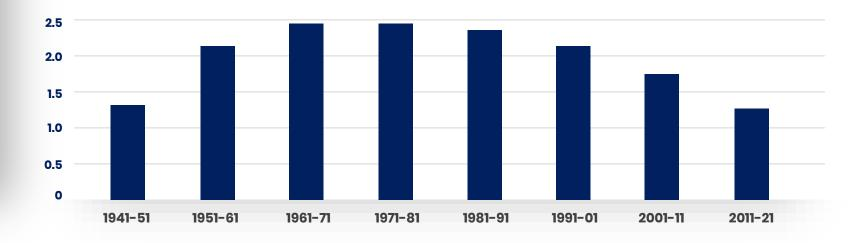


## Primary grade enrollment witnessed steady decline from 2013 to 2018

- This observation is in line with the Economic Survey of India 2018-19
- The survey notes that India is set to witness a sharp slowdown in population growth in the next two decades. The 0-19 age bracket has already peaked due to sharp decline in total fertility rates (TFR) across the country
- Pradesh, Punjab, West Bengal and Maharashtra have fertility rates well below the replacement rate



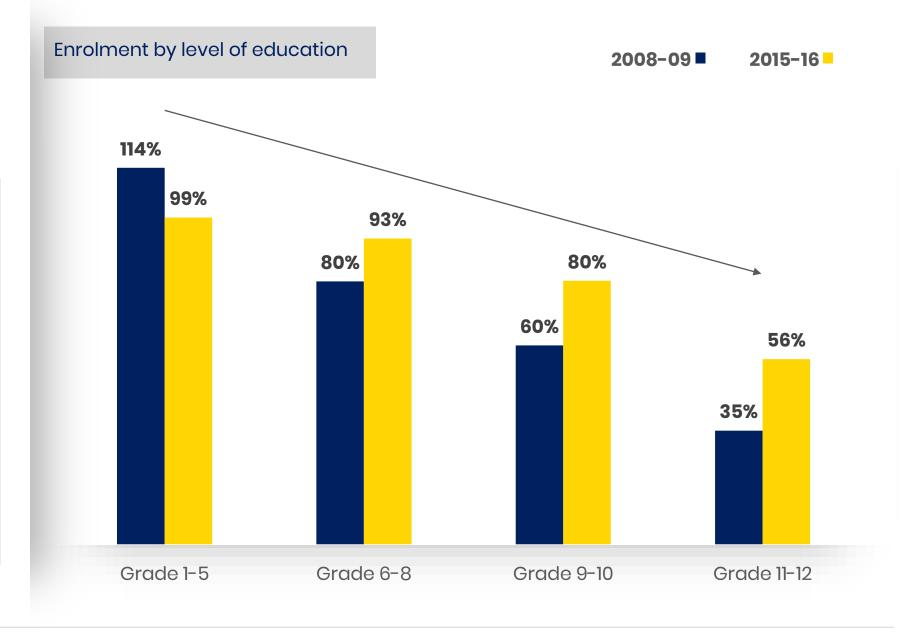






## More students dropout of school as they progress across grades

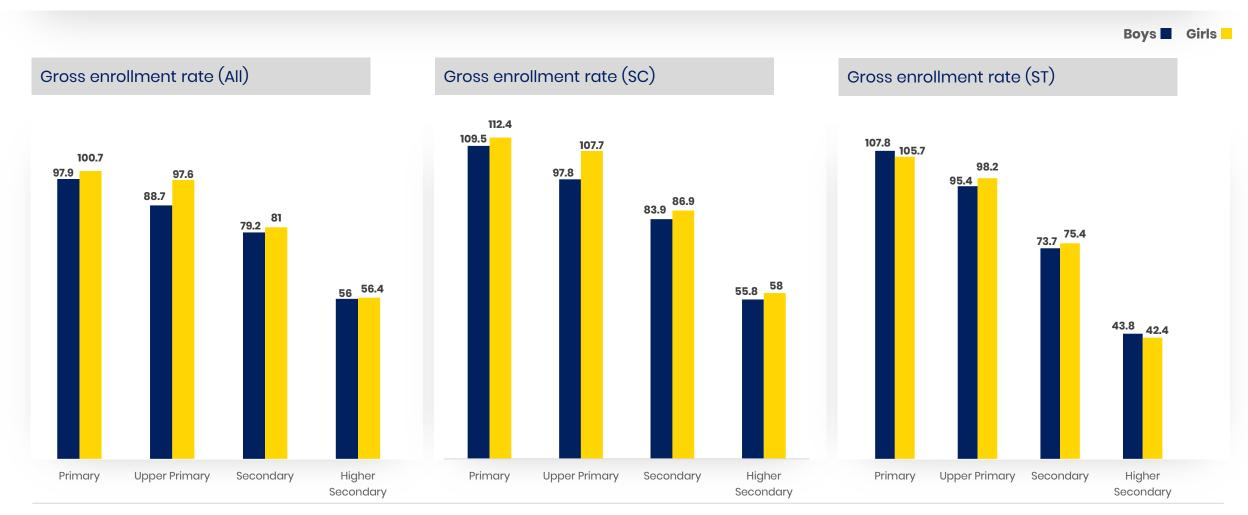
- While near-universal enrollment has been achieved at the elementary level (grade 1-8), the enrollment consistently falls with successive levels of education
- However, GER at the upper primary (92.8%), secondary (80%) and senior secondary (56.2%) levels have increased in the period between 2008 and 2015





## Access to education appeared uniform across gender\*, SC, ST

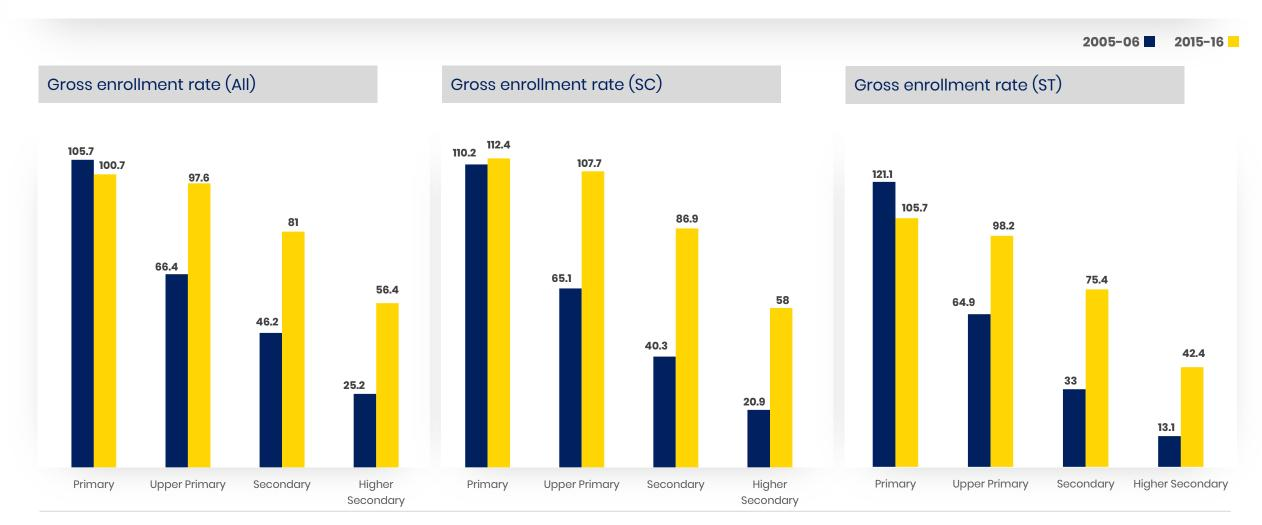
Gross enrollment rate for girls is at par or higher than boys at all levels of education





## Girls enrollment appears to have improved across all education levels

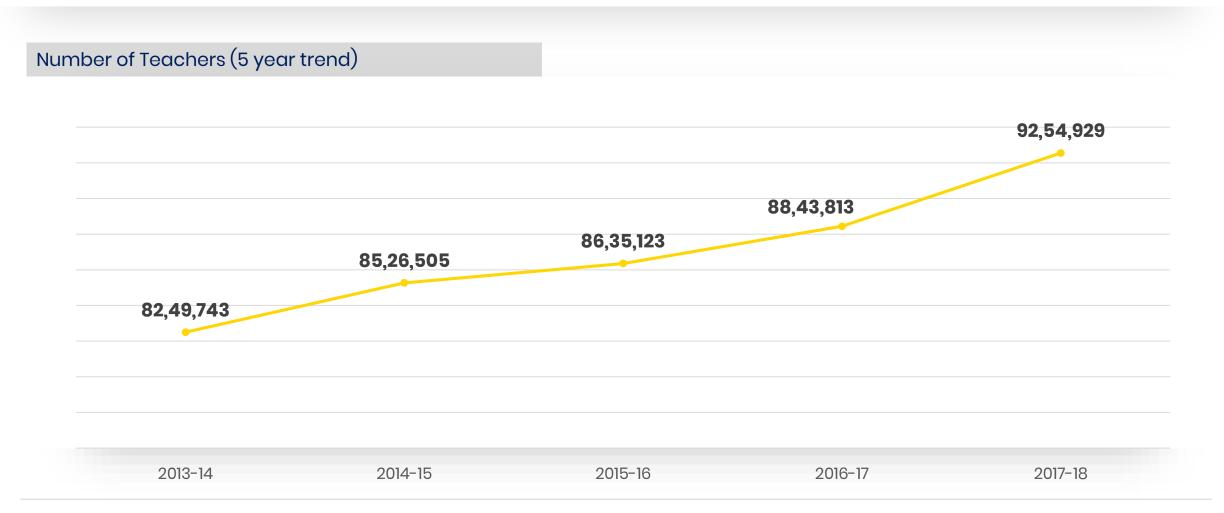
There is a stark improvement in the gross enrollment rate for upper primary, secondary and higher secondary schools





## There has been a rise in number of teachers in the period between 2013 and 2018

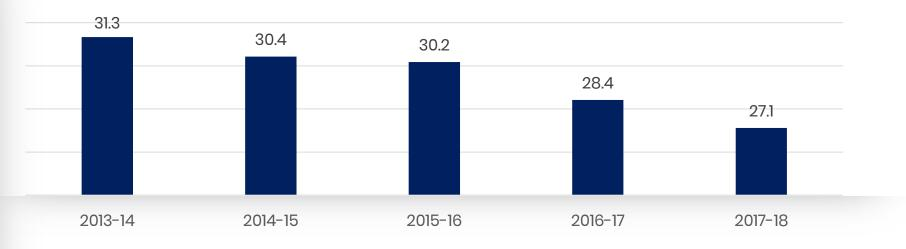
The total number of teachers grew from 82 lakhs to 92 lakhs in this period



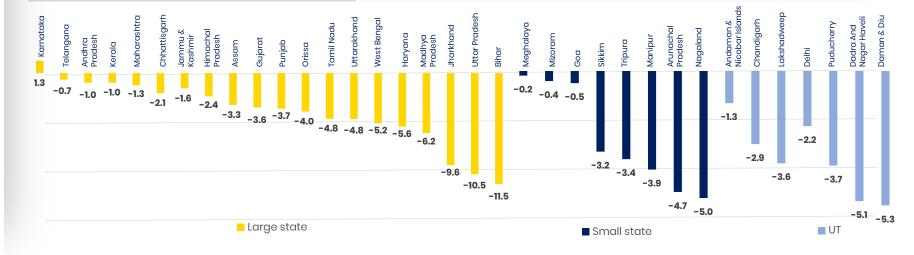
## Decline in pupilteacher ratio (PTR) from 31 to 27 pupils per teacher

- For most of the states, the PTR has been well below or close to the ideal PTR (30:1) as stated by the Right to Education Act
- Bihar, followed by Uttar Pradesh and Jharkhand are three states that have observed steepest decline in their PTRs over the years. These states witnessed a rise in number of teachers but also a decline in student enrollment in this period
- Karnataka is the only state where PTR increased (by 1.3) in this five-year period





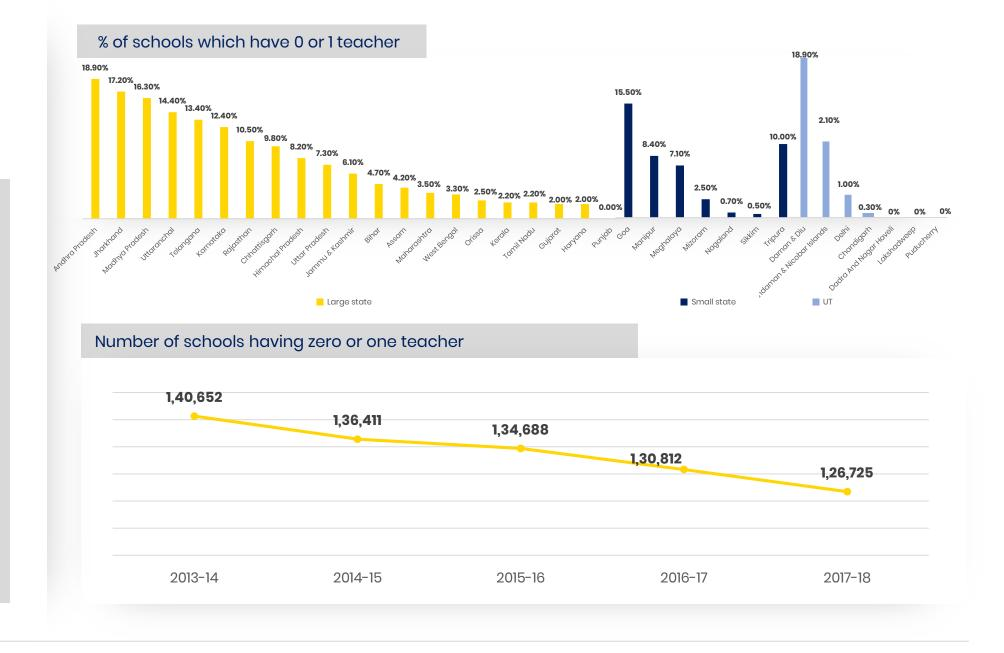
### Change in PTR (2017-18 v 2013-14)





## Decline in number of schools with zero or one teacher

- Among large states,
  Andhra Pradesh,
  Jharkhand and
  Madhya Pradesh have
  the highest proportion
  of zero or one teacher
  schools
- 25% of schools in Arunachal Pradesh have zero or just one teacher
- Chandigarh, Dadra and Nagar Haveli, Lakshadweep and Puducherry are the only states where no school had less than two teachers

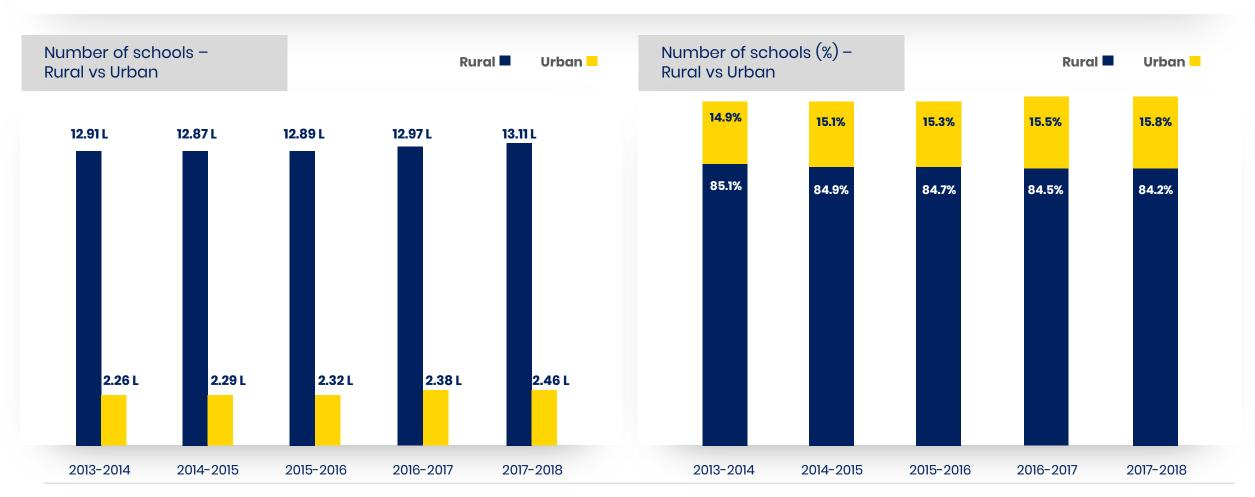






## Majority of India's 15 lakh schools are in rural areas accounting for 85% of all schools

The percentage share of rural (85%) and urban (15%) schools has remained consistent between 2013 and 2018



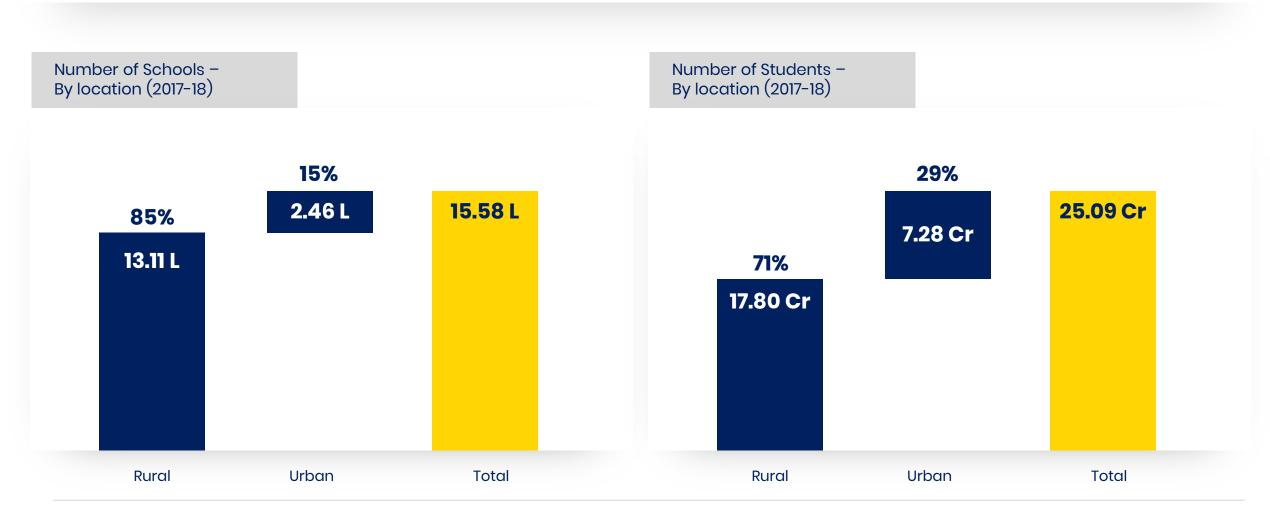


Source: UDISE

20

## Number of schools and student enrollment higher in rural locations

Rural locations constitute 85% of schools and 71% of enrollment in the country

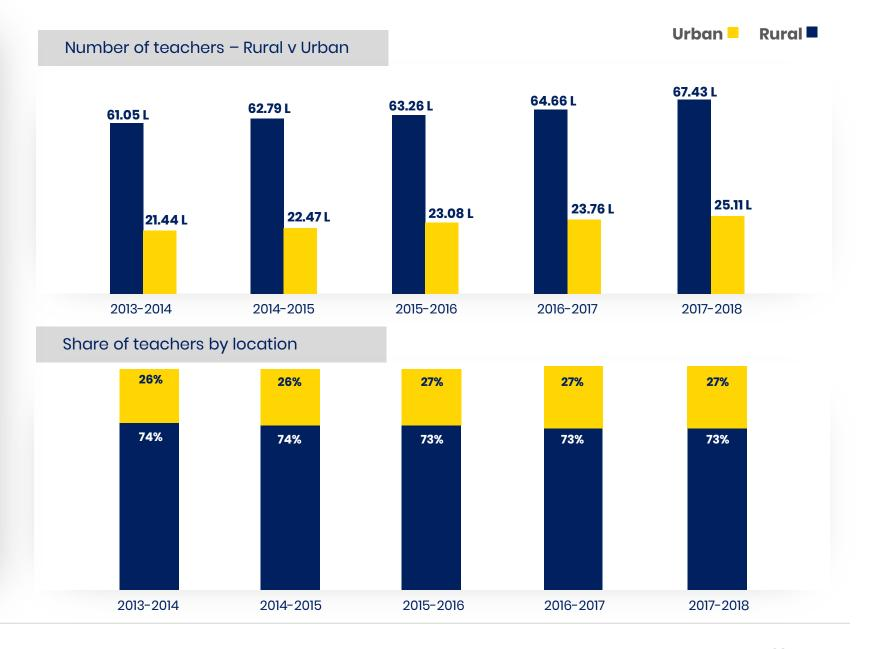




21

## Three quarters of all teachers are based in rural locations

- The total number of teachers has seen a growth in both rural and urban locations
- In urban locations, number of teachers grew from 21 lakh to 25 lakh between 2013 and 2018
- During the same time, number of teachers grew from 61 lakh to 67 lakh in rural locations



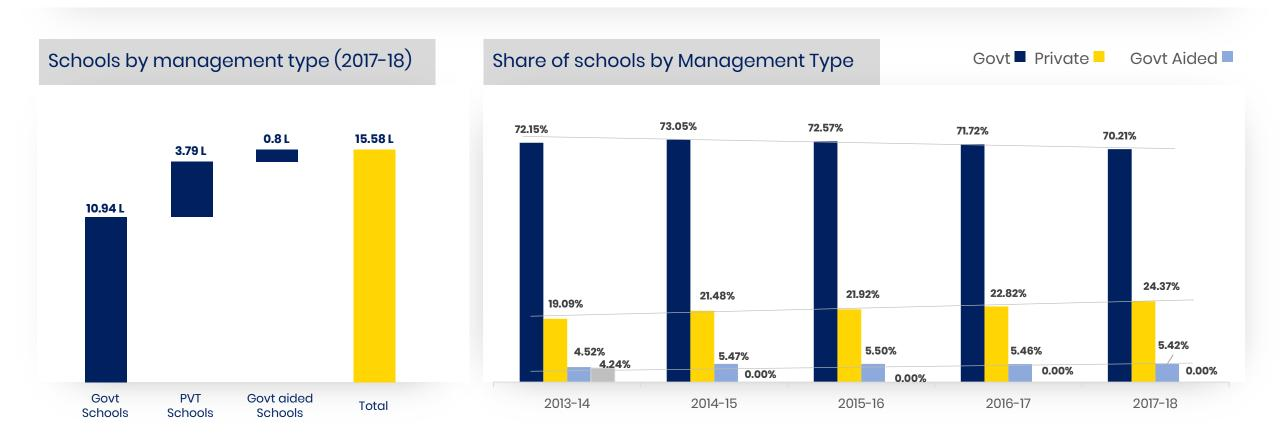


Source: UDISE



## Of the total schools, 70% or 11 lakh are government schools, its share however is declining

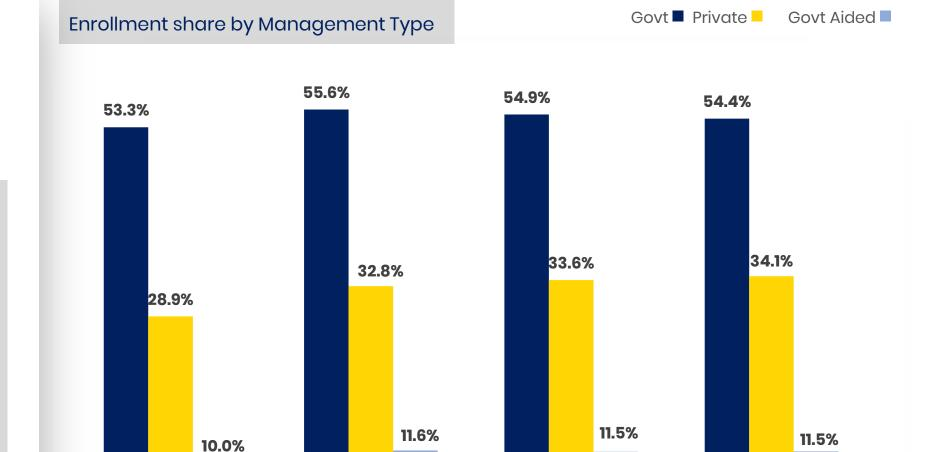
- The percentage share of private schools increased 5 percentage points between 2013 and 2018
- Although the number of government schools has not seen any significant change, its percentage share decreased by 2 percentage points





## Student enrollment in private schools is increasing

- Total private school enrollment as well as percentage share of private schools has seen a steady increase since 2013-14
- During the same time, government enrollment increased briefly in 2014-15 and declined since
- This growth in private school enrollment can be seen across all states in this five-year period



2015-16

2014-15



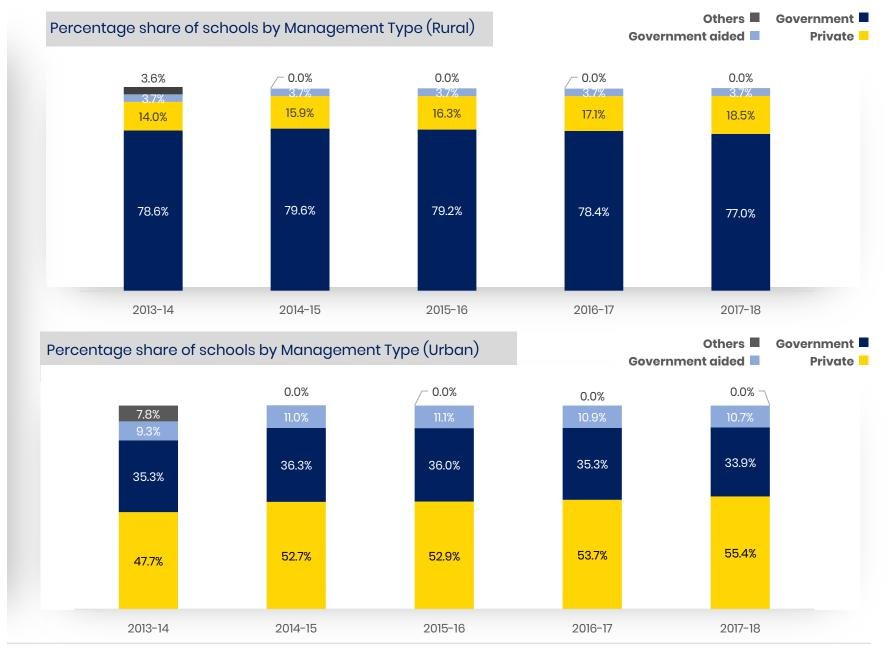
25

2016-17

2013-14

## Rural areas are mainly served by government schools

- While 77% schools in rural areas are government run, only 33% of them operate in urban areas
- There has been a slight decline in the percentage share of government schools in both rural and urban areas

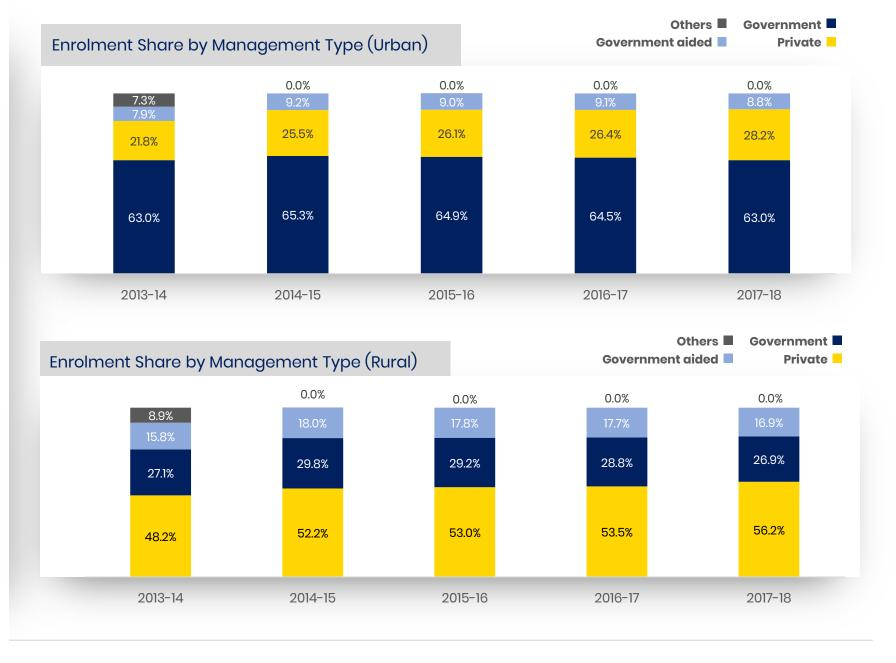




Source: UDISE 26

## Students in rural settings predominantly attend government schools





27

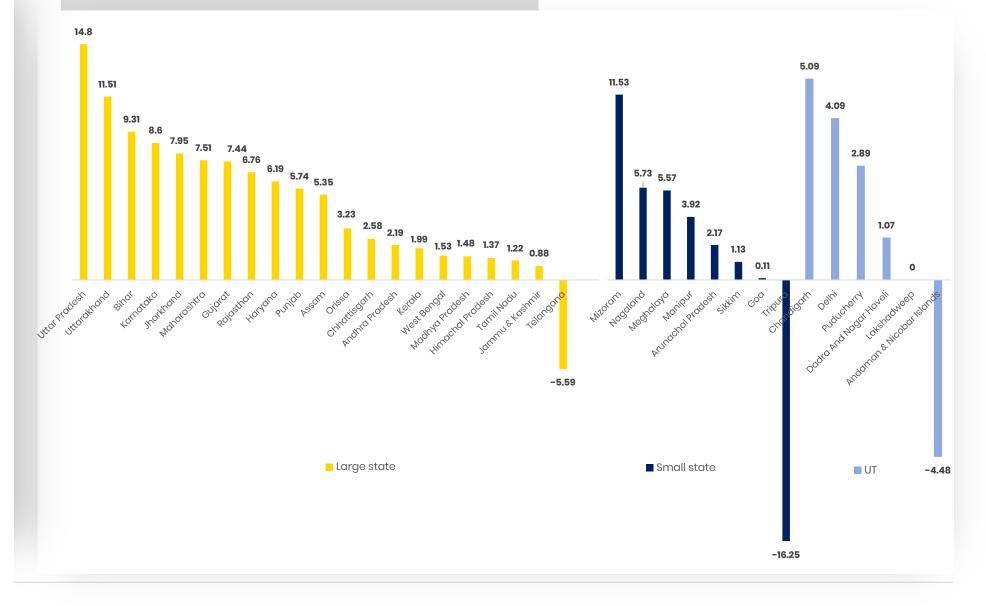


Source: UDISE

## Uttar Pradesh, Mizoram and Uttarakhand witnessed significant shift towards private schools between 2013 and 2018

- Most states have witnessed an increase in the share of private schools
- In contrast, private school share declined in Tripura, Telangana and Andaman and Nicobar Islands

### Difference in Private School Share (2017-18 v 2013-14)



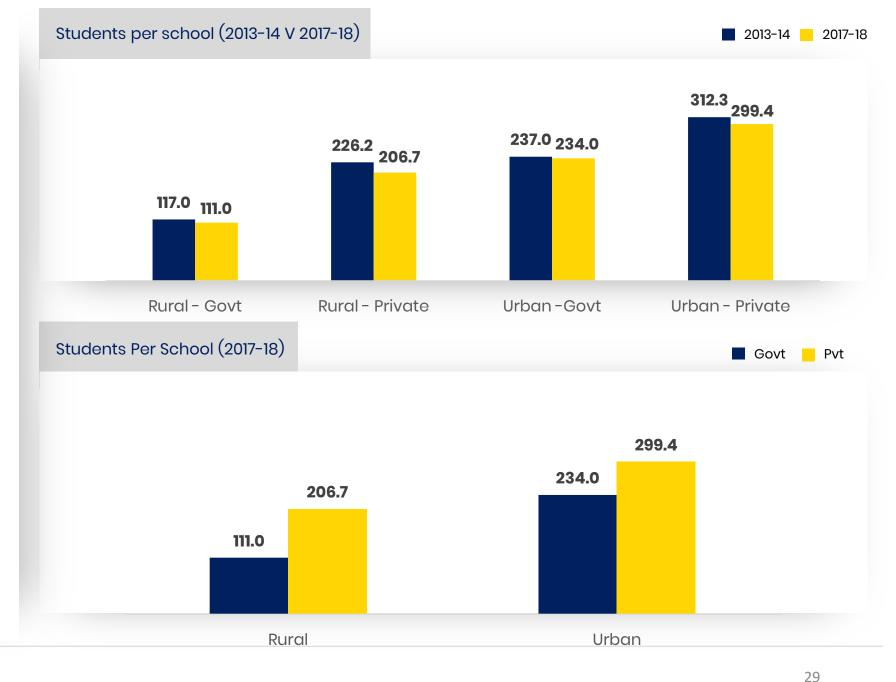


28

## **Private schools have** more students per school than government schools

- Govt schools have between 111 and 234 student per school, in rural and urban areas respectively. In comparison, private schools have 207 and 299 students per school in rural and urban areas respectively
- Between 2013 and 2018. students per school has seen a declining trend although it appears more pronounced for private schools

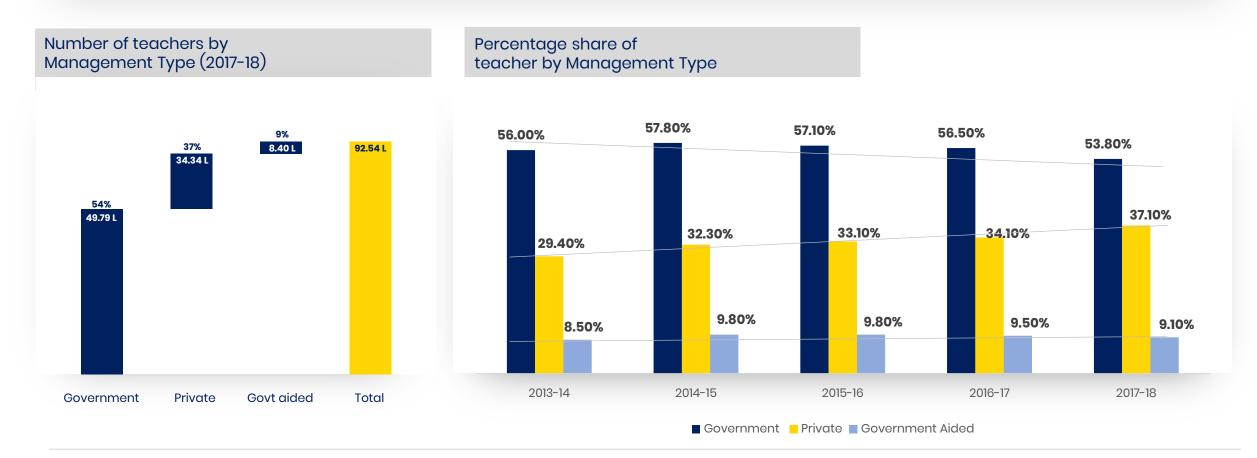
Source: UDISE





## Government schools employ majority of teachers in India

- The percentage share of teachers in government schools declined from 56% to 53.8% between 2013 and 2018
- In the same period, number of private school teachers saw a 8pp increase, from 29.4% to 37%



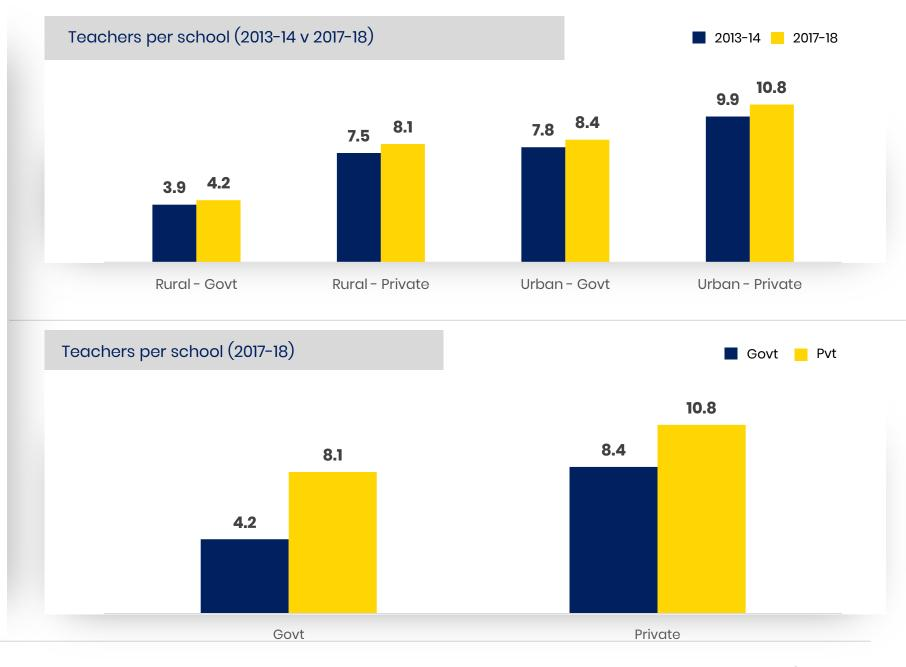


Source: UDISE

30

## Private schools have more teachers per school compared to government schools

- Govt schools in urban areas
  (8) have double the number
  of teachers (per school)
  compared to rural (4) areas
- Between 2013 and 2018, teachers per school has seen an upward trend across private and government schools in both rural and urban locations





31



# Learning outcomes remain consistently low in primary education



Learning outcomes in Indian primary education have been consistently low. Even though children are moving up from one grade to another, few master the grade-level competencies expected of them



ASER, based on a sample of schools in all rural districts, shows that 72% of grade 5 children from rural India cannot do simple division problems. The percentage of students who can correctly do a three-digit to one-digit division problem reduced from 68% in 2010 to 43% in 2018



NAS cycle 3 and 4 for grade 5 revealed that 19 out of 31 states/union territories which participated in both cycles show a decline in language and math outcomes in government schools



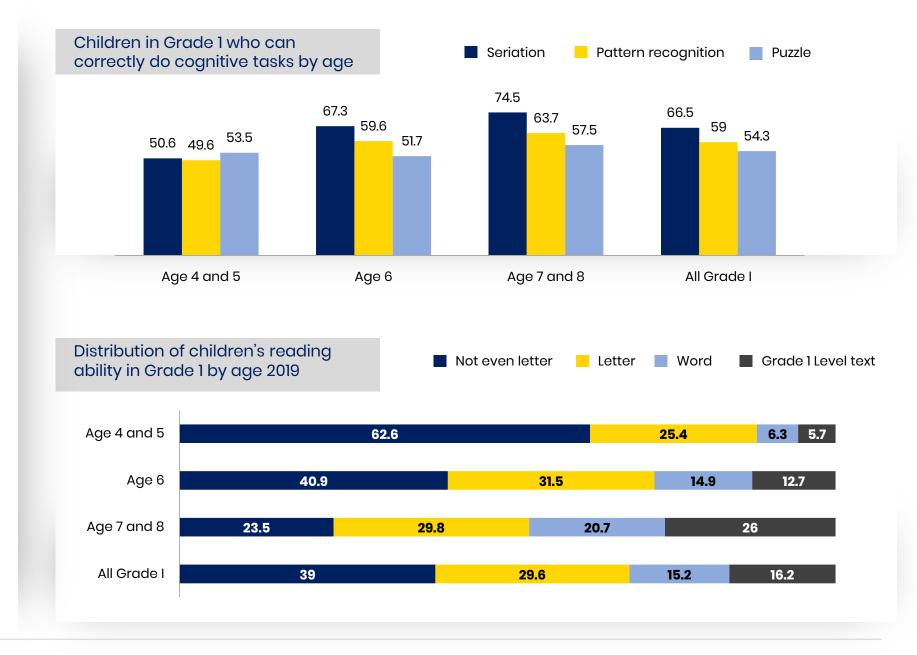
The outcomes are low across all categories of schools, although the problem is particularly acute in government schools with affordable private schools performing slightly better on an average. High fee paying private schools achieve significantly better outcomes than both school types but lower than international averages\*



\*Rajagopalan and Agnihotri 2014

## Older children perform better than younger in grade 1

- Many 4 & 5 year old children are able to comfortably do several several age/grade appropriate cognitive tasks
- Within Grade I, children's performance on cognitive early language and early numeracy is strongly related to their age. Older children do better on all tasks
- For example, within the Grade I cohort only a small percentage of age 4 and 5 children can read Grade I level text (5.7%). This proportion increases with age, with 12.7% of 6-year-olds and 26% of 7 and 8 year-olds able to read Grade I level text

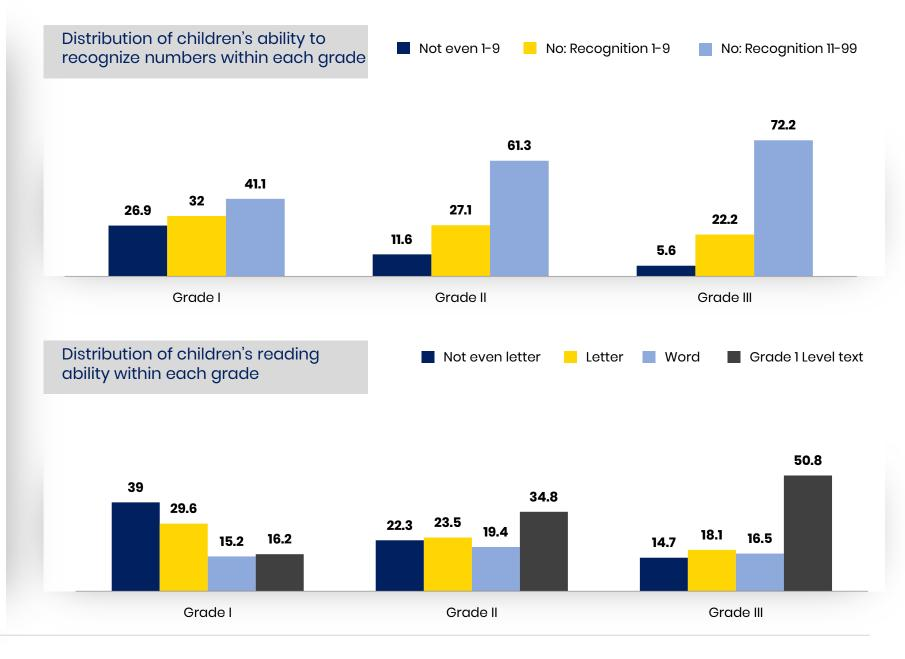




Source : ASER 2019

## By grade 3, students lag behind their grade level competencies

- Students foundational skills tend to improve with each subsequent grade. But even by grade 3, a substantial percentage of all children are well behind where they are expected to be by end of grade I
- Children's ability to read grade I level text improves from 34.8% of children in grade 2 to 50.8% children in grade 3 being able to successfully do so. However, this implies that half of all children in grade III are at least two years behind where the curriculum expects them to be
- Similarly, 41.1% of students in grade I can recognize two-digit numbers, while 72.2% of students in grade 3 can do so

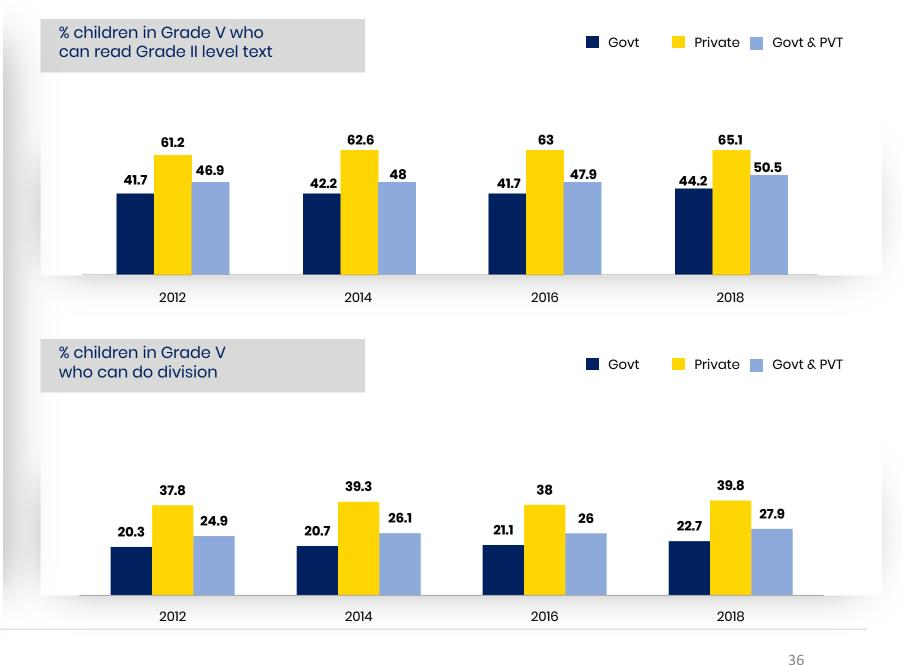




Source: ASER 2019

### **Approximately 50% of** grade 5 students cannot read grade 2 level text, 72% cannot do division

- Private schools score 20.9pp higher than government schools in reading and 17pp higher in math
- Slightly more than half of all children enrolled in grade 5 can read at least a grade 2 level text. This figure has increased from 47.9% in 2016 to 50.5% in 2018
- Percentage of children in grade 5 across India who are able to do division has increased from 24.9% to 27.9% between 2012 and 2018. This rise is seen in both private and government schools

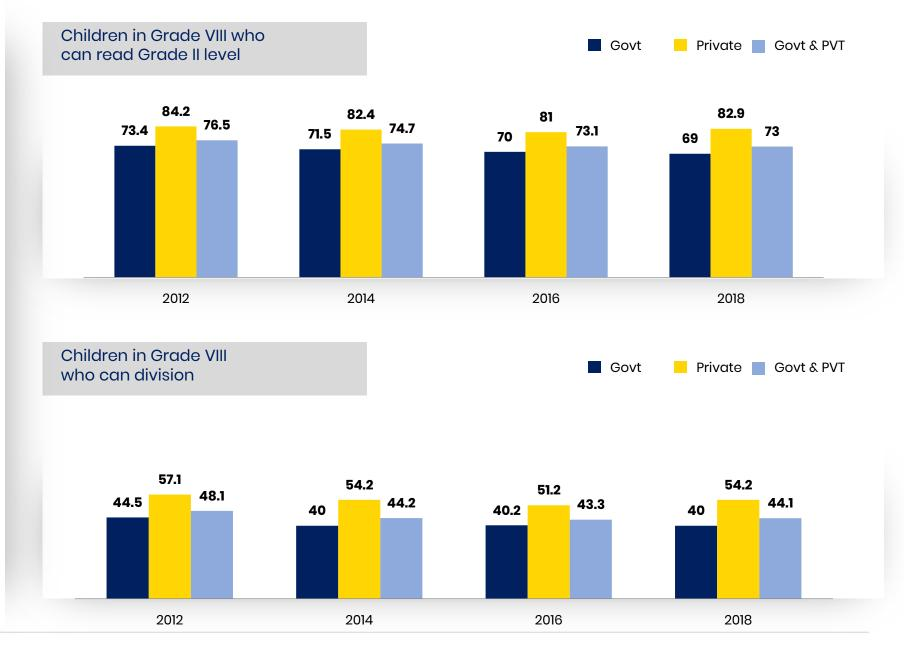




Source: ASER 2018

#### By grade 8, a majority of students manage to successfully complete a grade 2 level reading task

- The gap between private and government schools is smaller in grade 8 compared to grade 5. Private schools score 14pp higher in both reading and math
- Proportion of children enrolled in grade 8 in India who can read at least grade 2 level text has declined from 76.5% in 2012 to 73% in 2018. The decline can be seen across private and government schools
- Currently around 44% of all children in grade 8 can solve a three-digit by one-digit numerical division problem correctly. This too has seen a decline across private and government since 2012





Source : ASER 2018 37

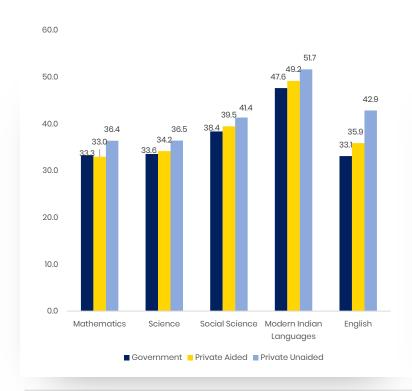
#### NAS data suggests, 54% of Grade 8 can read Grade level text

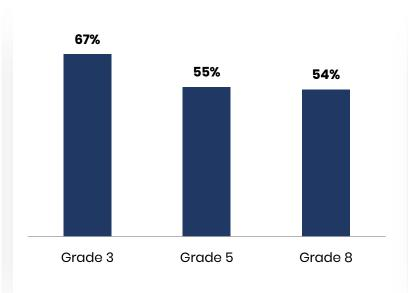
- 67% students in Grade 3 can read small texts with comprehension; number decreases to 54% by Grade 8
- 56% students in Grade 3 can use basic math to solve daily life problems; number decreases to 38% by Grade 8
- Grade 10 students perform the best in language subjects and poorly in math and science

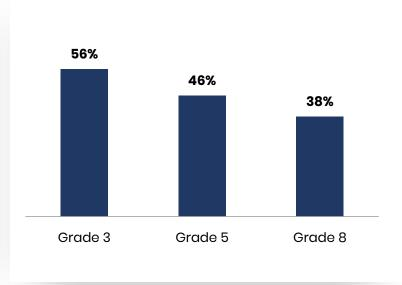
#### Average performance of students (Grade X)

Who can read with comprehension

Who can solve daily life problems using math







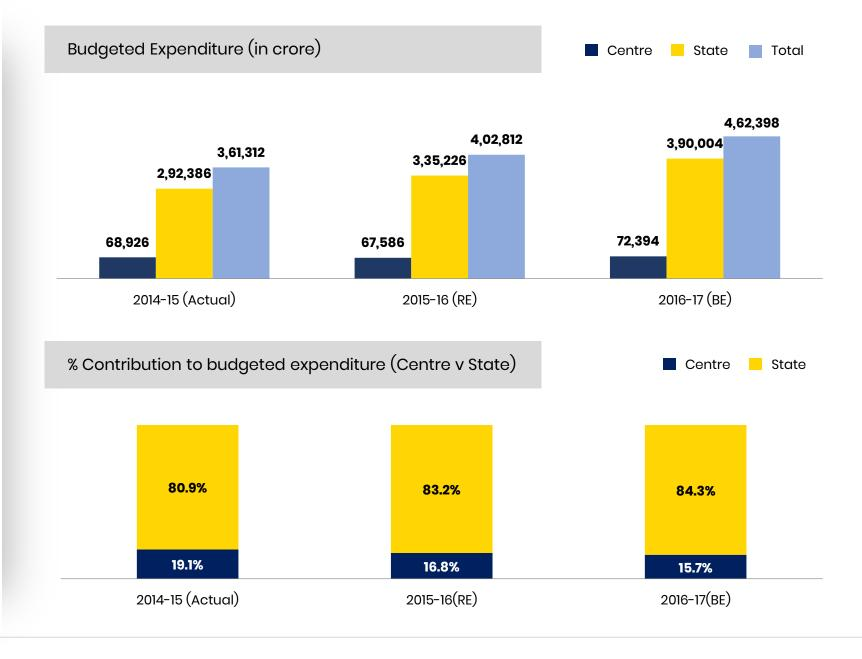


Source: UDISE



### Budgeted expenditure on education witnessed steady increase between 2014 and 2017

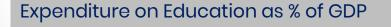
- The budgeted expenditure on education increased from Rs 3.6 lakh crore in 2014-15 to Rs 4.6 lakh crore in 2016-17
- States contributed 80% of budgeted expenditure towards education

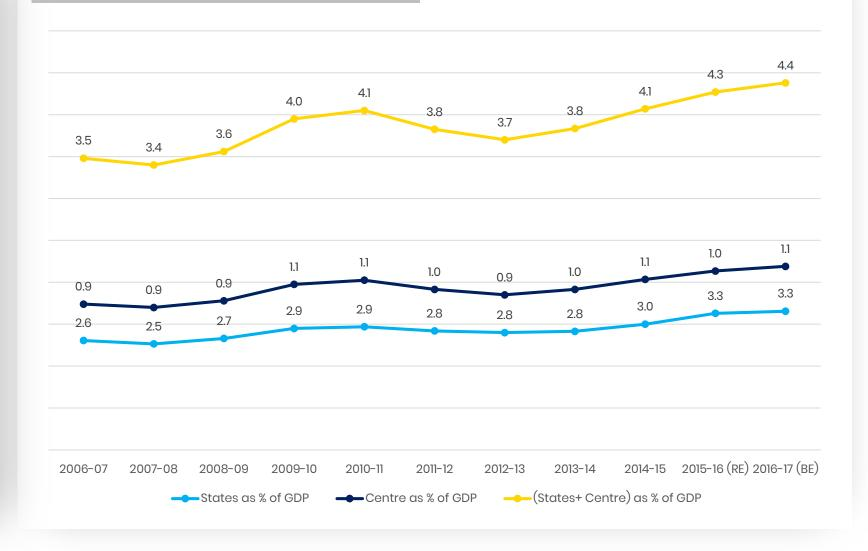




### Expenditure on education, as a percentage of GDP, increased between 2006 and 2016

- Centre's expenditure, as a percentage of GDP, has remained consistent
- State expenditure, as a percentage of GDP, has steadily increased in the same period



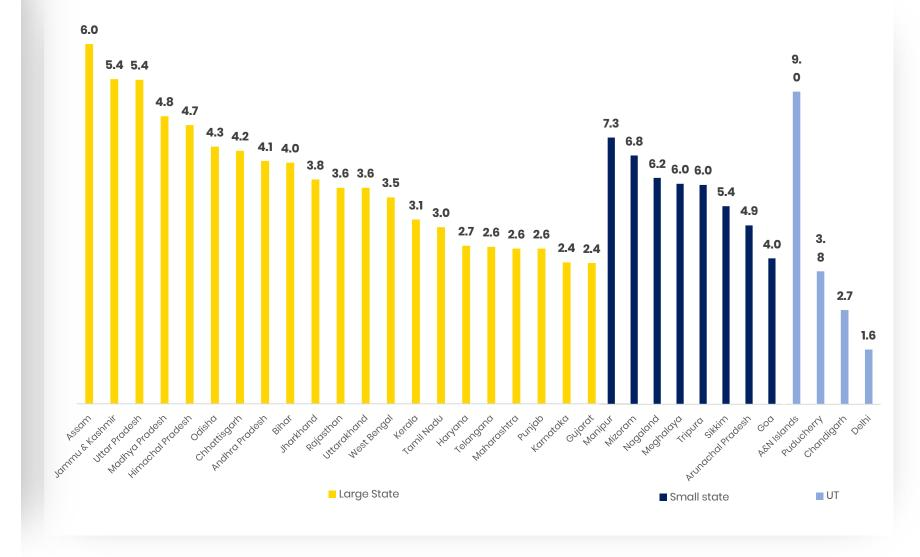




# Assam, among large states, has the highest education expenditure as percentage of GSDP

- Among large states, Assam, Jammu and Kashmir and Uttar Pradesh have spent over 5% of GSDP on education
- Small states such as
  Manipur, Mizoram and
  Nagaland had the highest
  education expenditure as
  percentage of its GSDP

#### % of Education Budget to Total GSDP







# Part B: Policy highlights and initiatives

This part of The School Education in India: Data, Trends, and Policies report provides an overview of key policy developments of the recent past, along with evidence on the topic, and analysis. Starting with the discussion of the National Education Policy 2020, this part of the report further explores the policy interventions and initiatives in school education that are being

implemented by the union and states governments.

At the time of writing this part, India had been under lockdown for about 5 months. Hence, this report also includes a discussion of the potential impacts of COVID-19 induced school closures on school education, the important role played by EdTech in addressing disruption to learning and its challenges, and the education response to COVID-19 of some states in India.



**Disclaimer:** This report is based on publicly available information. The discussions in this report pertaining to the National Education Policy (2020), and Union and State Government initiatives are not necessarily reflective of the Government's official view and must not be construed as such. All errors are our own.





# Policy highlights and initiatives: an overview



National
Education Policy
and other
Developments

Documents key policy developments in school education in India in the past one year

Government initiatives in school education

Captures key central and state government initiatives in school education in India in the past one year

Education in the times of COVID-19

Discusses the impact of COVID-19 on school education and response strategies of Indian states







#### National Education Policy and other developments

- National Education Policy, 2020- School Education
- Retracting no detention policy
- Compulsory English medium instruction in Government Schools of Andhra Pradesh
- School Education Quality Index (SEQI)
- India's re-entry into Programme for International Student Assessment (PISA)



#### **Government initiatives in school education**

- D UDISE+
- Digital Infrastructure for Knowledge Sharing (DIKSHA) platform
- National Initiative for School Heads and Teachers' Holistic Advancement (NISHTHA)
- Education reforms by Delhi government
- Mission Prerna by Government of Uttar Pradesh



#### **Education in the times of COVID-19**









Early Childhood Care and Education (ECCE)

**Teachers** 

Foundational Literacy and Numeracy (FLN)

Equitable and inclusive education: learning for all

- Curtailing dropout rates 03 and ensuring universal access to education at all levels
- Efficient resourcing and 07 effective governance through school complexes/ clusters

Curriculum and pedagogy in schools: Learning should be holistic, integrated, enjoyable, and engaging

Standard-setting and accreditation for school education

# Early **Childhood Care** and Education (ECCE) "Universal provisioning of quality early childhood development, care, and education must thus be achieved as soon as possible, and no later than 2030. to ensure that all students entering Grade 1 are school ready" - NEP, 2020

#### Why is ECCE so important?

- Multidisciplinary research suggests that first few years of a child's life lay the foundation for future development
- In fact, research in neuroscience provides strong evidence that the pace of development of the brain is most rapid in the early years of life
- 90% of the brain's growth has already occurred by the time a child is 6 years old (Karoly et al., 1998)
- Thus, intervening early to provide appropriate support and care to young children can lead to a range of benefits overtime (Ludwig & Miller, 2007)
- A longitudinal study conducted by the CECED and ASER, tracking 13,000 children for five years, showed that students' average test scores (math and language) improved significantly as a result of quality ECE (Kaul et al., 2014)

#### Highlights from NEP, 2020

- Ensure universal access to high-quality ECCE in a phased manner prioritising the socio-economically disadvantaged districts of the country
- National curricular and and pedagogical framework for children upto age 8 will be developed by the NCERT
- ldentifies four different modalities for providing early childhood education:
  - Stand alone Anganwadi Centres (AWCs)
  - ► AWCs co-located with primary schools
  - Pre-primary schools co-located with primary schools
  - Standalone pre-schools
- Anganwadi teachers will be trained to prepare initial cadre of high-quality ECCE teachers

**Limited ECCE** 

Lack of school readiness and gradepreparedness

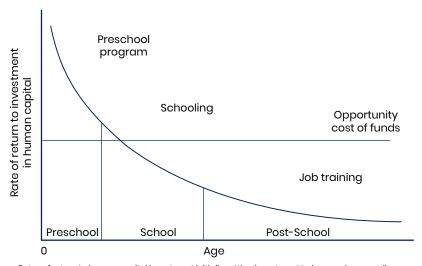
Fail to attain FLN

Fall behind in class, often dropout



# Early childhood education has a high rate of return... \*Skill formation is a dynamic process with strong synergistic components. Skill begets skill. Early investment promotes later investment." - James Heckman, Nobel Laureate in Economics

- b James Heckman demonstrated that investments in the early childhood stage yield maximum returns as compared to later stages of childhood and education. However, recent research suggests that later stage interventions also hold promise (Rea & Burton, 2020)
- Longitudinal study in 3 Indian states tracking ~13K children for 5 years shows that student's average test scores in (math & language) improved significantly as a result of quality ECCE (Kaul et al, 2014)
- Starting 1973, an ECCE programme has been implemented in Kingston, Jamaica. Evidence suggests that the programme has had wide ranging benefits including cognitive, social, educational and mental health benefits, and increased wages (Walker et al., 2011; Gertler et al., 2014)
- Colombia has formalised ECCE and made transition grade (grade 0, for 5 years old) compulsory for all children. In 2011, ECCE was made a presidential priority with the adoption of a comprehensive ECCE strategy from zero to forever (OECD, 2016)



Rates of return to human capital investment initially setting investment to be equal across all ages

#### **Heckman Curve**



# Foundational Literacy and Numeracy (FLN)

Various governmental, as well as non-governmental surveys, indicate that we are currently in a learning crisis: a large proportion of students currently in elementary school - estimated to be over 5 crore in number - have not attained foundational literacy and numeracy"

- NEP, 2020

FLN is children's ability to read with meaning and do basic calculations by grade 3



#### State of FLN in India



Over 70% children in grade 3 do not have basic arithmetic skills and 50% do not have basic reading skills

Only 50.8 % of children in grade 3 in rural India could read a grade 1 level text

30.6 100

Only **30.6%** of children in grade 3 in rural India could do a 2-digit subtraction problem task

Source: Annual status of education report (ASER) 2019



# Foundational Literacy and Numeracy (FLN)

"The highest priority of the education system will be to achieve universal foundational literacy and numeracy in primary school by 2025."

- NEP, 2020

#### Why is FLN so important?

- Foundational learning forms the basis of all future learning
- Those who fail to attain basic literacy and numeracy skills by grade 3 find it difficult to catch up with the rigour of the curriculum in later classes and fall behind, creating wide learning gaps (NEP, 2020)
- Lack of FLN increases the chances students dropping out of the school system altogether (Nakajima & Otsuka, 2018)

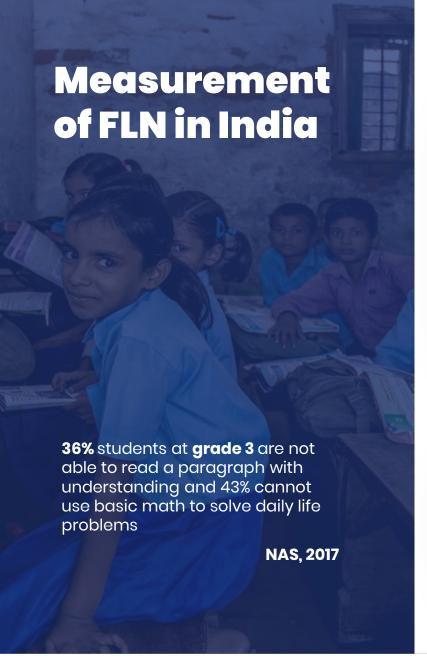
#### Highlights from NEP, 2020

- A National FLN Mission will be set up by MOE and all the states/UT governments will prepare implementation plans for attaining universal FLN in all primary schools
- Urgent filling of teacher vacancies with focus on areas with large pupil-to-teacher ratios or high rates of illiteracy
- Increased focus on FLN in preparatory and middle school curriculum coupled with continuous adaptive assessments to track individual student's learning

# Other FLN initiatives in the NEP, 2020

- To ensure that all students are school ready, an interim 3-month play-based 'school preparation module' for all Grade-I students will be developed by NCERT and SCERTs
- National repository of highquality resources on FLN will be made available on DIKSHA
- States are encouraged to consider establishing innovative models to support peer-tutoring and volunteer activities to support learners
- Nutrition, and physical and mental health of children is important for learning. These will be addressed through provision of healthy meals and introduction of well-trained social workers, counsellors, and community involvement in schools





#### **Components of FLN**

**Foundational Literacy:** Are students able to read with comprehension by Grade 3 i.e.

- Identify letters
- ldentify initial or final words
- Read non-words
- Read familiar words
- Listen with comprehension
- Read with fluency and comprehension

**Foundational Numeracy:** Are students able to do basic mathematics calculations by Grade 3 i.e.:

- Identify numbers
- Discriminate between numbers
- Find missing numbers
- Solve addition problems
- Solve subtraction problems
- Solve word problems

#### How is FLN measured in India?

- Through two large-scale nationwide learning assessments conducted periodically- Annual Status of Education Report (ASER) and National Achievement Survey (NAS)
- NAS covers both urban and rural areas whereas ASER focuses only on rural areas
- Due to differences in sample and content assessed, ASER and NAS estimates are not comparable



# NAS and ASER: learning assessment surveys

Parameters	National Achievement Survey (NAS)	Annual Status of Education Report (ASER)
Overview	<ul> <li>Started in 2001-02</li> <li>Conducted by NCERT in 33 states and UTs</li> </ul>	<ul> <li>Started in 2005</li> <li>Conducted in 15,000 villages in India by Pratham, a leading NGO</li> </ul>
Who is assessed?	Students in Government Rural and grade 3, 5 and aided urban areas and 8 schools only	<ul> <li>Children in the age group of 5-16 years (government, private, out of school)</li> <li>Rural districts only</li> </ul>
What is assessed?	Grade-level competencies of :  Grade 3: Grade 5: Grade 8: Language, math, social sc. and math math and EVS and science	Basic reading and arithmetic
Frequency	In the past, each grade surveyed once in three years. Since 2017, all three grades are surveyed simultaneously	• Annual
Test format and administration	<ul> <li>School based study</li> <li>Pen and paper test</li> <li>MCQ format, with addl. writing task</li> <li>Coordinated by state agencies like SCERTs, SIEs, DIETs</li> </ul>	<ul> <li>Household based study</li> <li>Test administered one-on-one in oral format</li> <li>Conducted by 30,000 volunteers from partner organizations</li> </ul>



## **Curtailing dropout** rates and ensuring universal access to education at all levels

"A concerted national effort will be made to ensure universal access and afford opportunity to all children of the country to obtain quality holistic education-including vocational education - from preschool to Grade 12"

- NEP, 2020

#### Potential causes of large dropout rates

- Lack of ECCE and FLN means many students fall behind in terms of learning curve and eventually dropout from school (NEP, 2020)
- Limited access to secondary schools and upper secondary schools (ibid)
- Socio-cultural and economic issues: early or child marriage, perceived roles of gender or caste, or child labour and pressure on children/ adolescents to work and earn (Sajjad et al, 2012)
- Parental characteristics, especially literacy of parents (M., Sateesh & Sekher, T V., 2014)
- Inadequate infrastructure and lack of safety (Bandhopadhyay, 2015)

#### Highlights from NEP, 2020

- The schooling system must ensure that children not just enroll but also attend school
- Through various initiatives, India has achieved near-universal enrollment in primary school. Gross Enrollment Ratio (GER) in 2016-17 for grades 1-5 was at 95.1% (UDISE data)
- However, there are some serious issues in retaining children in the schooling system. GER for grades 6-8 was 90.7%, while for grades 9-10 and 11-12 it was only 79.3% and 51.3% respectively indicating dropouts

#### How to bring the dropouts back to schools and prevent further children from dropping out?

#### NEP, 2020, advocates for two basic initiatives to be undertaken:

- Provide effective and sufficient infrastructure so that all students have access to safe and engaging school education at **all** levels (pre-primary to grade 12)
- Achieve universal participation in school by carefully tracking students and their learning levels in school. This is to ensure that students attend the school and have opportunities for remediation and re-entry if they fall behind or dropout



# Curriculum and pedagogy in schools: Learning should be holistic, integrated, enjoyable, and engaging

"The curricular and pedagogical structure of school education will be reconfigured to make it responsive and relevant to the developmental needs and interests of learners at different stages of their development"

- NEP, 2020

# Issues regarding current Pedagogy and Curricula

- Children in India, are on an average two grades below proficiency defined by their textbooks (Bhattacharjea, Wadhwa, Banerji; 2011)
- Current instruction practices are focused on rote based learning (NEP, 2020)
- There is a lack of access to locally relevant TLM in India, especially for marginalised communities (Kidwai et al. 2013)
- There is a lack of focus on meaning making and higher order thinking skills in the teaching-learning process (Menon, 2014)
- The use case of assessments is not learning and improvement focussed rather punitive and high stakes (NEP, 2020)

#### Highlights from NEP, 2020

- The focus of curriculum and pedagogy will be to move the education system from culture of rote learning to real understanding
- Experiential learning will be adopted as standard pedagogy within each subject
- Students to be provided with increased flexibility and choice of subjects to study, especially in secondary school
- Mother tongue/ home language will be the medium of instruction at least till Grade 5 and preferably till Grade 8, wherever possible
- Introduction of contemporary subjects such as AI, Design Thinking etc. at relevant stages will be undertaken
- Assessment systems will be overhauled with shift in towards systems which are more regular, formative, competency-based, and test higher-order skills

Suggestions to tackle these issues in NEP, 2020

- Restructuring of school curriculum and pedagogy to go in a new design (5+3+3+4)
- Reducing curricular content and introducing essential skills
- Textbooks
  aligned to
  local
  languages
  and context
- Designing a new National Curriculum Framework for School Education, 2020



# **Evidence on the** suggested curriculum reform NEP's focus on creating a holistic, developmentally appropriate and contextually relevant curriculum can be corroborated by the growing body of research on children's learning

#### Bringing research to bear on different dimensions of curriculum reform

- Bringing in children's local context into textbooks and learning materials
- Focus on constructivism and interaction
- Developmentally appropriate pedagogy
- Focus on higher order thinking skills
- Formative assessments
- Mother tongue as language of instruction

Promotes equitable learning, instruction in children's languages promotes development of higher order skills of thinking, reasoning and expression (UNICEF-LLF: Guidelines for Design and Implementation of Early Learning Programmes, 2019)

Learning is based on interactions which is seen as an essential for cognitive growth and holistic development of the child (Vygotsky, 1978). Children bring with them experiences, knowledge and skills, that can be used to learn new concepts.

It is important to pace curriculum according to children's learning levels, and students face a disadvantage with the rapid pacing of concepts related to certain skills (Menon et al., 2017)

Unconstrained skills, which rely on children inferring meaning and go beyond the sequential acquisition of proficiency, are linked with greater learning gains in the long - term (Levya et al., 2015).

Formative assessments inculcate a process of review and feedback, with a focus on continuous learning and improvement. It helps teachers' differentiate classroom instruction according to the learner's needs (Gove et al., 2016)

Using children's mother tongue, in the first few years of schooling, as the language of instruction has been found to be extremely effective in improving children's academic outcomes (Thomas & Collier, 2002)

# **Teachers** "Teachers truly shape the future of our children - and, therefore, the future of our nation. It is because of this noblest role that the teacher in India was the most respected member of society" - NEP, 2020

# Some issues affecting teachers and their education

- Teacher education- curriculum and programme structure- is severely lacking (Justice Verma Commission Report, 2012; Young Lives, 2013)
- Deployment of teachers to schools is often sub - optimal (Young Lives, 2013)
- Teachers often spend large portions of their time on non-teaching activities (Puppala, 2018)
- Professional development opportunities are limited and career-progression of teachers tend not to have formal merit-based structures (NEP, 2020)

#### Highlights from NEP, 2020

- In India, the quality and motivation of teachers does not reach the standards where it could be. This is due to a host of factors including quality of training, recruitment, deployment, service conditions, and empowerment
- Proposes changes to all the factors that have a bearing on teachers- from teacher recruitment to career management
- Lays out an approach for teacher education with a comprehensive National Curriculum Framework for Teacher Education to be developed by NCTE by 2021
- Emphasises on the urgent need for special educators for certain areas of school education such teaching for children with disabilities

What can be done to address the issues affecting the teachers?

NEP, 2020, calls for complete overhauling of the structures of:

- Teacher
  education,
  recruitment,
  and deployment
- Service environment and culture, professional development, and career management



## Some proposed teacher reforms in NEP, 2020

# Recruitment and deployment

- Merit-based scholarships for 4-year B.Ed. programmes
- In rural preferential employment in local areas to local students upon completion of B.Ed.
- Excessive teacher transfer to be discontinued
- Teacher Eligibility Tests (TETs) to cover teachers across all stages of school education
- Hiring of 'master instructors' in various subjects by schools/ school complexes
- Technology based forecasting of teacher requirement

# Service Environment and Culture

- Provide adequate and safe infrastructure at school
- More autonomy to teachers in choosing aspect of pedagogy that are most effective
- Non-teaching activities of teachers to be reduced and rationalised
- Developing a caring and inclusive culture at schools will be an explicit role expectation of principals and teachers
- Teachers will be recognized for novel approaches to teaching that improve learning outcomes of students

# Continuous Professional Development (CPD)

- Provide continuous opportunities to learn latest innovations and advances in teaching
- Online platforms will be developed for teachers to share ideas and best practices
- Atleast 50 hours of CPD opportunities for teachers each year, driven by their own interests
- CPD opportunities to cover latest pedagogies regarding FLN, formative and adaptive assessments, competency-based learning, and related pedagogies
- School principals and school complex leaders will have similar workshops and online development opportunities to hone their leadership and management skills

# Career Management and Progression

- A robust merit-based structure of tenure, promotion, and salary structure will be developed that incentivizes and recognizes outstanding teachers
- A corresponding rigourous performance assessment system will be developed by State/UT Governments
- Ensure that career growth is available to teachers within single school stage
- Outstanding teachers with demonstrated leadership and management skills would be trained over time to take on academic leadership positions in schools and beyond



### Teacher quality and student outcomes; evidence supporting proposed teacher reforms in NEP 2020

#### What defines a good teacher?

"....a good teacher is simply the one who consistently gets higher achievement from students (after controlling for other determinants of student achievement such as family influences or prior teachers)"

(Hanushek and Rivkin, 2012)

#### Teachers quality is crucial and is a mix of many factors

- Teacher quality in school is strongly predictive of adult outcomes college attendance, quality of college attended, and wages (Chetty, Friedman & Rockoff, 2014)
- Pre-service teacher training and having a Master's level qualification were found to have a significant positive correlation to learner outcomes in India (Kingdon, 2006)
- A meta-review of studies from developing countries by Glewwe et al. (2011) found a positive but weak relationship between in-service teacher training and student outcomes
- Olewwe et al. (2011) find that instructional time is a key determinant of student outcomes in developing country contexts. This lends support to the argument that non-teaching tasks of teachers should be rationalised in India
- The school context- including leadership and governance of schools- has a direct impact on teachers' classroom practices and thus impacts on student outcomes (Lee et al. 2012)
- Application of the data from Education Management Information Systems (EMIS) can be effective in ensuring effective deployment of teachers (Barrett et al. 2007)
- Ensuring that composition of teaching force reflects the diversity of the learners is important. Lloyd (2009) finds that having enough female teachers in schools can be an effective strategy for increasing girls' access to basic education
- Having a teacher of the same gender and ethnic background as the learner is found to increase student outcomes (Aslam and Kingdon 2011)



# **Equitable and** inclusive education: learning for all "Education is the single greatest tool for achieving social justice and equality" - NEP, 2020

# Causes of exclusion and discrimination in education

NEP, 2020, identifies a host of causes of exclusion and discrimination in education:

- Under Represented Groups (URGs) often suffer from lack of access to quality schools
- Poor families find it difficult to send their children to school, even when it's accessible, due to lack of means
- Social biases significantly contribute to discriminatory practices
- Lack of access to quality schools, poverty, social mores & customs, and language are some of the factors detrimental effect on rates of enrolment and retention of students from Scheduled Castes
- Students from tribal communities often find school education irrelevant and culturally and academically disconnected from their lives

#### Highlights from NEP, 2020

- Considerable progress has been made in bridging gender and social category gaps in all levels of school education over the last three decades
- However, large disparities still remain especially at the secondary level. This is particularly true for groups that have been historically underrepresented in education
- Enrollment drop-off rates are higher for URGs, with steeper decline for female students within each URG
- The central government will constitute a 'Gender-Inclusion Fund' to build the nation's capacity to provide equitable quality education for all girls as well as transgender students
- Inclusion and equal participation of children with disabilities in ECCE and the schooling system to given highest priority

What can be done to attain full equity and inclusion in schools?

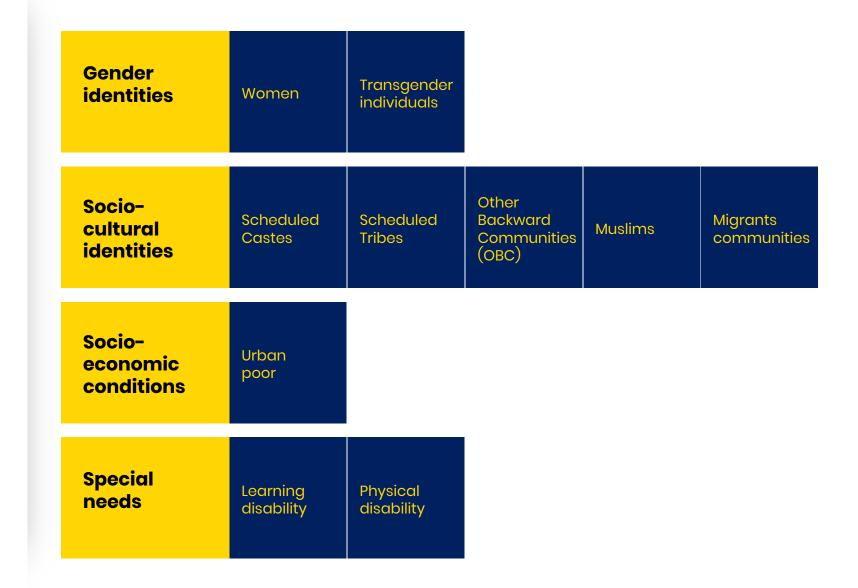
#### NEP 2020 has some concrete propositions:

- Policies, schemes and interventions must be targeted towards URG, and female students within each URG
- Special Education Zones (SEZs) will be set up in disadvantaged regions across the country. It will be identified on the basis of social development and socio-economic indicators. Above schemes will be implemented in SEZs with additional resources from the centre and state government



## Under Represented Group (URGs) in education in India

- While overall enrollments in schools decline steadily from grade 1 to 12, this decline is considerably more pronounced for many of these URGs
- According to U-UDISE 2016–17 data, about 19.6% of students belong to Scheduled Castes (SC) at the primary school level but this figure falls to 17.3% at the higher secondary level. These enrollment dropoffs are even more severe for ST students (10.6% to 6.8%), Muslim students (15% to 7.9%), and differently-abled children (1.1% to 0.25%), with even greater declines for female students within each of these URGs. The decline in URGs' enrollment in higher education is even steeper





# Evidence based interventions to address education inequities for (some) URGs

The NEP talks about taking into account the research that ascertains which measures are particularly effective for certain under-represented groups. For example:

- Providing bicycles and organising cycling and walking groups to provide access to school have been shown to be particularly powerful methods in increasing participation of female students. Even for short distances, this practice works because it provides safety benefits and comfort to parents (Muralidharan & Prakash, 2017)
- Peer tutoring, open schooling and appropriate infrastructure to ensure access can be particularly effective for certain children with special needs (Mahapatra, 2016)
- Schools having quality early childhood care and education reap the greatest dividends for children who come from families that are socially or economically disadvantaged (Heckman, 2012)

# Women are especially disadvantaged

- The NEP highlights that women cut across all underrepresented groups and make up about one half of all other URGs
- Even within URGs, women are likely to face higher level of exclusion and inequities
- NEP recognises that women play a special and critical role in the society and in shaping social mores - not only in their own generation but in the next one
- Providing quality education to girls is the best way to increase the education levels for URGs in the present and future generations
- Thus, the NEP recommends that the policies and schemes designed to uplift students from URGs should be especially targeted towards girls in these groups



# Efficient resourcing and effective governance through school complexes/clusters

"Although consolidation of schools is an option that is often discussed, it must be carried out very judiciously, and only when it is ensured that there is no impact on access"-

- NEP, 2020

## Rationale for school consolidation

#### According to NEP, 2020:

- The small size of schools makes it economically sub-optimal and operationally complex, to allocate and deploy all the resources necessary to run a good school, including teachers and physical resources
- Too many small schools present a systemic challenge for governance and management
- Schools with small number of students and few teachers, are educationally suboptimal because:
  - Optimal learning environments require a critical cohort size (about 15 at least) of same-age students
  - Even teachers work optimally in teams. At the moment, 80% of elementary schools have less than **three** teachers

#### Highlights from NEP, 2020

- India has near universal enrollment of children in primary schools, essentially driven by establishment of primary schools across the country through various initiatives, including Sarva Shiksha Abhiyan (SSA)
- Nearly 28% of India's public primary schools and 14.8% of upper primary schools have less than 30 students (UDISE 2016-17 data)
- Strategy of school expansion has greatly enhanced access, but has also resulted in many schools with small number of students
- Proposes creation of school complexes which will be a cluster of public schools in a contiguous geography offering education across all stages from foundational to secondary
- School complexes will be the basic unit of governance and administration

Proposed composition of school complexes as per the NEP, 2020

- A semi-autonomous unit that will offer education from the foundational stage (age between 3 and 8 years) till grade 12 (age 18 years)
- Consist of all the public schools in its neighbourhood that offer education from pre-primary till grade 8 and one secondary school (grades 9-12)
- All schools, that are part of a complex, will be chosen due to their proximity to each other
- It will also have Anganwadis, vocational education facilities, and an Adult Education Centre (AEC) etc. associated with them



# Case study: School consolidation in Rajasthan

- Reorganisation of schools at scale can be disruptive, especially in the short run (Beuchert et al, 2018). By changing the number of teachers available, administrative and monitoring structures, resource-use etc., the consolidation can impact the education system in the long run (Shukla, 2019)
- Between 2014-15 and 2018-19, around 19,500 government schools in Rajasthan were consolidated
- Creating Adarsh schools or large schools involved the closure of elementary schools (grades 1 to 5, grades 1 to 8, or grades 6 to 8) and their consolidation with secondary schools (with any grades from 9 to 12), especially in 2014. However, elementary schools were consolidated with other elementary schools as well, especially in 2016-17 (Bordoloi & Shukla, 2019)
- In Rajasthan, Bordoloi & Shukla (2019) find a greater decline in enrollment in consolidated schools compared to all government schools across the state; the decline was most pronounced for students with disability, followed by that of SC and ST students. However, the availability of teachers and facilities improved post consolidation
- Iharkhand, Madhya Pradesh, and Maharashtra followed in Rajasthan's footsteps and consolidated their public schools

#### Estimated number of Government schools across categories in Rajasthan: 2013-14 Vs 2016-17





# Standard-setting and accreditation for school education "The goal of the school education regulatory system must be to continually improve educational outcomes; it must not overly restrict schools, prevent innovation, or demoralize teachers, principals, and students" - NEP, 2020

#### Highlights from NEP, 2020

- The regulatory and governance culture of school education in India is rigid and UDISEmpowering
- In the present structure, the three main functions of provision of public education, regulation of all educational institutions, and making policy are all handled by the Department of School Education or its arms leading to concentration of power and conflict of interest
- There is immense asymmetry between the regulatory approaches to public and private schools
- Private philanthropic efforts for quality education will be encouraged while protecting parents from arbitrary increases in tuition fees
- Public and private schools will be assessed and accredited on same criteria, benchmarks, and processes
- There is overemphasis on inputs in the current regulatory framework, this will be reviewed and rationalised

# Proposed state school system architecture in NEP, 2020

#### **Department of School Education**

- Apex state-level body in school education, will be responsible for overall monitoring and policy making
- Will not be involved in provision, operation, and regulation of schools

#### **Directorate of School Education**

- Will handle educational operations and service provision for public schooling system of the whole state
- Will work independently to implement relevant policies

#### State School Standards Authority (SSSA)

 Establish a minimal set of standards based on basic parameters which shall be followed by schools

### State Council of Educational Research and Training (SCERT)

- Will lead on academic matters including academic standards and curricula in state
- Develop a School Quality Assessment and Accreditation Framework (SQAAF) through wide consultations with all stakeholders.





# Right of Children to Free and Compulsory Education (RTE) Act, 2009 and No Detention Policy

#### **RTE ACT 2009**



Children in the age group of 6-14 years the right to free and compulsory elementary education (grade 1 to 8) in a neighbourhood school



No detention policy:
Up until completion of grade 8, no child can be detained in a grade even if their learning outcomes did not match their grade level



#### Amendment to RTE Act 2017



Regular examinations should be held in grade **5 and 8.** If the child fails in the examination, s/he will be given additional instructions to take a re-examination within two months and if the child fails again, then the state government will have the discretion to detain the child in the same grade

(Indian Parliament (Lok Sabha), Bill No. 166 of 2017)

#### **NO DETENTION POLICY**

#### Views in favour



- Detention demotivates children resulting in increased dropouts
- Detention shifts the focus away from systemic factors that affect learning

#### Views against



Automatic promotion reduces incentives for children to learn and teachers to teach



# Stand of various states on the no detention policy

#### Those in favour



"The policy has reduced school dropout rates and helped in building self-esteem. States should be given freedom to decide whichever policy to follow"

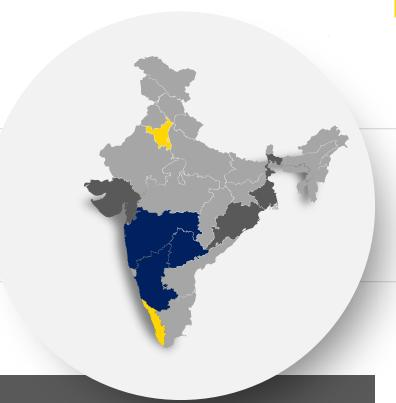
#### Maharashtra

"It enables a child to learn better without the fear of failure, detention and stigma. CCE should be strengthened as it doesn't focus on rote learning"

#### Telangana

"It is important to sustain students' interest in education. Year-end evaluation should be conducted and students with low scores should be helped"

#### Karnataka



West Bengal, Gujarat and Odisha were the first states to retract the no detention policy

#### **Those against**



"There is no harm in allowing a student one more year to re-cope rather than allowing her to pass to the next stage in an unbaked condition"

#### Kerala

"It leads to decreased commitment levels of stakeholders. Test/exam provide students with competitive spirit besides motivating them to study"

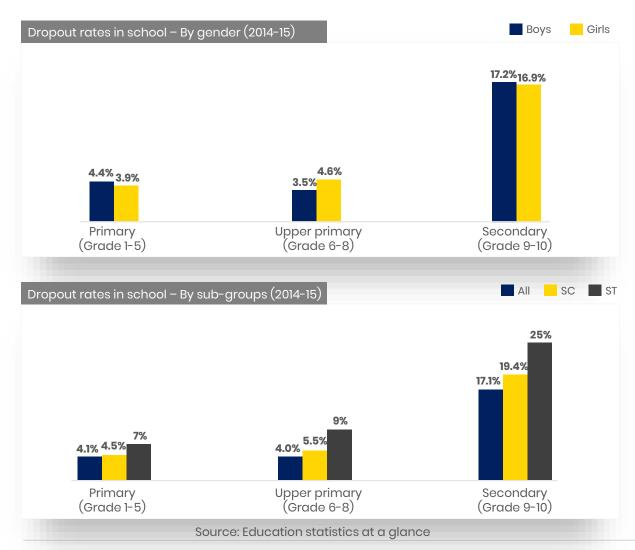
#### Haryana

"The policy results in undisciplined behaviour of students or increased dropouts. No-detention policy may be restricted up to grade 3"

Delhi



## What do the numbers say?







While enrolment has been nearuniversal at the primary level, there is low transition of students from one grade to another at progressively higher levels



This has resulted in high dropouts at the secondary education level, with the highest dropout rate being 17% for grade 9-10



While there is some variation in dropout rates by gender, the variation is more pronounced in dropout rates by sub-groups with ST category having the highest dropout rates



Obligation to automatically promote and not detain children in a grade under the No Detention Policy is one of the reasons for low dropouts at the elementary level



When there is no such obligation in secondary school, grade 9 onwards, we see a significant increase in dropout rates



# Move to English as medium of instruction in Andhra Pradesh (AP)\*

## Policy change

- Andhra Pradesh government plans to introduce English as a medium of education in all government schools in the state from the academic year 2020-21(Business Standard, 2019)
- Beginning academic year 2020-21, English will replace Telugu as the medium of instruction for grades 1 to 6 in all schools (Economic Times, 2019)
- Urdu or Telugu will be compulsory subject. Grade 7 onwards will gradually shift to English as the medium of instruction (ibid)

## Reason behind English as medium of instruction

- Widespread belief in the populace that English-medium schooling can secure good jobs. This has fuelled the recent exponential increase in the demand and supply of English medium schools in India (Mody, 2019)
- Economically constrained families are also shifting their children from free government schools to private Englishmedium schools posing a threat to government teaching jobs (ibid)
- Many state governments are trying to contain and reverse the above trend by moving to English as medium of instruction (ibid)

\*As of 3<sup>rd</sup> September 2020, Hon'ble Supreme Court of India has refused to stay Hon'ble High Court's order against AP government order introducing English as the medium of instruction, and is examining if AP can insist on compulsory English as medium of education



Importance of mother tongue in schools for improving students' learning outcomes



National Curriculum Framework (NCF, 2005) emphasises on the importance of instruction in the mother tongue in schools for improving students' learning outcomes, especially at primary education level



Students are likely to better understand the concepts in their mother tongue. Linguistic studies suggest mastering one language facilitates learning other languages (Yadav, 2014)



Differences in the mother-tongue and medium of instruction (English) make learning challenging for students, especially the ones from weaker socio-economic background as they are likely to lack adequate support mechanism at home to learn English



## **Overview**

India has **two**different indices to
benchmark and
assess state
performance in
education:

## Performance Grading Index (PGI)

Developed by the Department of School Education and Literacy (DoSEL) in the Ministry of Education (MOE), PGI is an aspirational and relatively static benchmark

## School Education Quality Index (SEQI

Developed by NITI Aayog, SEQI is a dynamic benchmark set by the currently best performing state

Parameters	PGI	SEQI
Organisation	DoSEL	NITI Aayog
Coverage	All states and UTs in India	All states and UTs in India
Index components/ domains	Learning outcomes & quality, access, infrastructure, equity, and governance process	Learning outcomes, access outcomes, infrastructure outcomes, equity outcomes, and governance process outcomes
Focus	School education quality	Education outcomes
Data Sources	NAS, UDISE, MOE's Shagun MIS/ State, MDM Portal	NAS, UDISE, MOE's Shagun MIS/ State
Number of indicators	70	30 (a subset of PGI indicators)
Result	Index score for each state and UT basis which they are assigned a grade	Index score for each state and UT

## Objectives of SEQI (SEQI Report, NITI Aayog, 2019)



Developed to provide a framework to evaluate the performance of states and Union Territories (UTs) in the school education sector

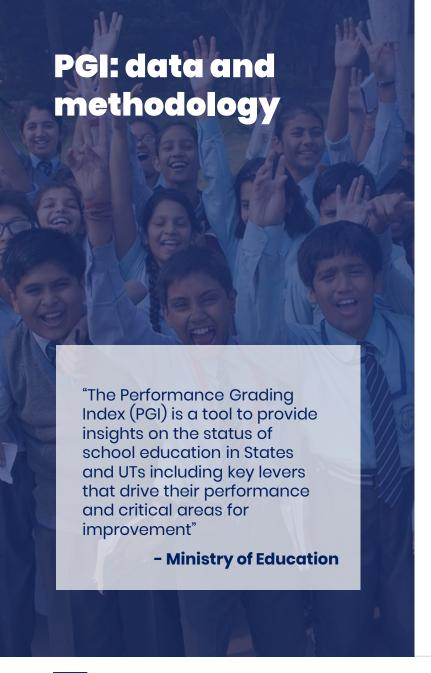


The index aims to shift the focus of education policy to improving education outcomes in respect to learning, access, equity and governance in India



To provide a platform for the states and UTs to asses their relative performance on education outcomes, and undertake policy interventions or relevant course correction measures as required

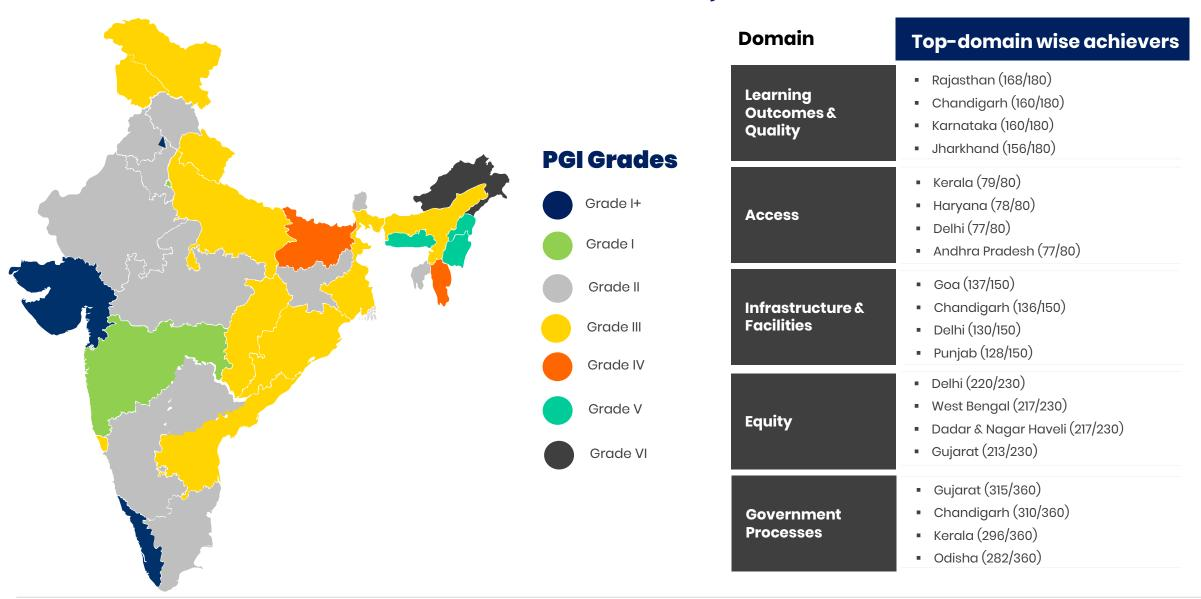




#### Summary of Index Categories, Domains and Data Sources Number of Total **Domain Data Source** Category Weight indicators 1 Learning Outcomes and Quality 9 180 NAS, Shagun 2 Access 8 80 UDISE, Shagun 1. Outcomes UDISE, Shagun 3 Infrastructure & Facilities 150 11 **MDM Portal** NAS, UDISE, **4** Equity 16 230 Shagun Governance & UDISE, Shagun 1 Governance Processes 26 360 Management 70 Total 1000



## Performance of Indian states on PGI, 2018-19



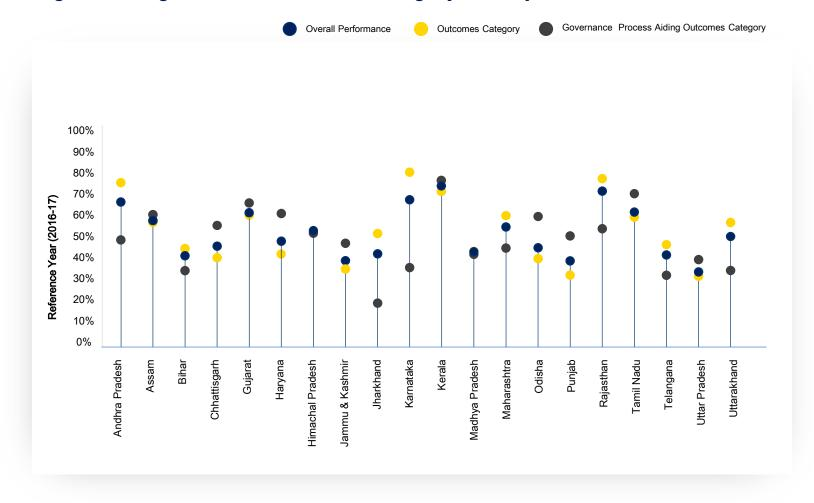


# SEQI: data and methodology "SEQI is based on a set of indicators that measure the overall effectiveness, quality and efficiency of the Indian school education system" NITI Aayog, 2019

Summary of Index Categories, Domains and Data Sources					
Category	Domain	Number of indicators	Total Weight	Data Source	
	1.1 Learning Outcomes	3	360	NAS	
1. Outcomes	1.2 Access Outcomes	3	100	UDISE, MOE's Shagun MIS/ States	
	1.3 Infrastructure & Facilities for Outcomes	3	25	UDISE	
	<b>1.4</b> Equity Outcomes	7	200	NAS	
2. Governance Processes Aiding Outcomes	Covering student and teacher attendance, teacher availability, administrative adequacy, training, accountability and transparency	14	280	UDISE, MOE's Shagun MIS/ States	
Total		30	965		

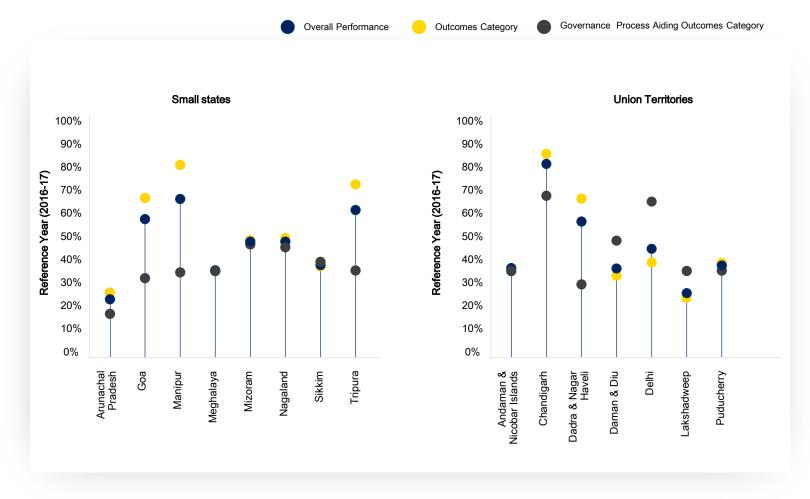
## **SEQI overall** performance score: large states The overall performance score for large states ranged from **76.6%** for **Kerala** to 36.4% for Uttar Pradesh Out of the 20 large states, 18 improved their overall performance score between 2015-16 and 2016-17

Figure A: Large States: Overall and category – wise performance, 2016-2017



## **SEQI overall** performance score: large states Among **small states**, the overall performance score varied from **68.8%** for **Manipur** to **24.6%** for **Arunachal Pradesh** In **UTs**, the overall performance score ranged from 82.9% for Chandigarh to 31.9% for **Lakshadweep**

## Figure B:Small States and Uts: Overall and Category wise performance,2016-17





## Case study **How Brazil created** basic education quality index Indice de Desenvolvimento da Educação Básica (IDEB) Introduced by the Brazilian Ministry of Education in 2007 For systematic monitoring of basic educational progress in every school, municipality, state and federal district, and region of Brazil **Combined** measure of student learning results and student flows-grade progression, repetition, and graduation rates

### **IDEB** in focus



- IDEB builds on Prova Brasil- Brazil's biennial national learning assessment in math and Portuguese for grade 4 and 8 students
- The innovation lies in the construction of the index which combines Prova Brasil test results with administrative data on school enrollment, repetition, and promotion (Bruns, Evans & Luque, 2012)
- The design of the index discourages schools from automatic promotion of children who are not learning in order to improve their performance on the index (ibid)
- The IDEB has quickly become the key metric for assessing the relative performance of both individual schools and municipal and state systems (*ibid*)
- The results of IDEB are widely reported in the media, and are used by the federal government to establish targets for improvement of primary and secondary education results for each of Brazil's 26 states (and federal district) and 5,564 municipal school systems (ibid)

## **Examples of IDEB's impact**

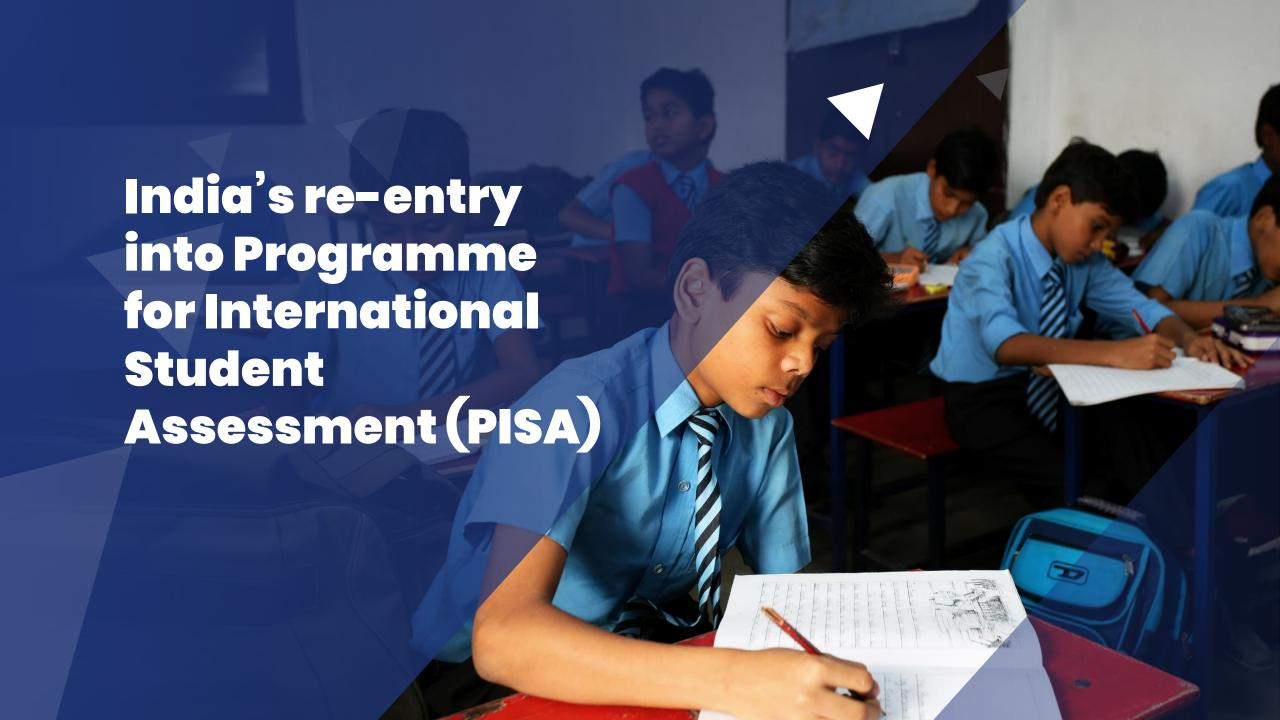


- IDEB has facilitated the implementation of teacher bonus programs at both state and municipal levels (Bruns, Evans & Luque, 2012)
- Although different state and municipal programs in operation have various design features, all are based on annual targets for improvement in IDEB metrics (ibid)

Overall, IDEB has created a powerful platform for comparative analysis of state (and federal district) and municipal innovations in basic education (ibid)







## Overview

# India will participate in the Programme for International Student Assessment (PISA) in 2022 after a gap of 13 years

The HRD Ministry signed an agreement with the OECD, which conducts PISA, confirming India's participation in the triennial international survey that assesses 15-year-old students in reading, mathematics, science and collaborative problem-solving (Business Standard, 2019)

## 3 hour long PISA test(2022)



Students
from government
schools in Chandigarh



Navodaya Vidyalayas

3000

Kendra Vidyalayas



A team of PISA officials will conduct a trial test in the participating schools in 2021

## India's previous experience with PISA



## What can India learn from PISA?



- India participated in PISA in 2009. The assessment was done in two states Himachal Pradesh and Tamil Nadu (Rana, 2019)
- India fared poorly coming **second to last** amongst the 73 participating countries (*ibid*)
- Reports suggest that officials from the NCERT learnt that students performed poorly particularly in the mathematics segment of the PISA test (*ibid*)

- PISA can help in improving the education system in India. It would act as a diagnostic to better understand the shortcomings of the existing system (Mehta, 2019)
- In addition, participating in PISA would also allow India to benchmark itself relative to 88 other countries worldwide (*ibid*)
- NAS, India's own survey to assess its education system, is moving towards testing for competency-based learning. PISA can compliment NAS



## What is PISA?

The most well known international assessment of learning outcomes



The first PISA study was carried out in 1997 and since then it is held every three years. It is administered to 15-year-old school students



PISA emphasises on the reading, mathematics and science skills that students need in their everyday lives when they pursue post-secondary education or enter the workforce



Test items are adapted to the local context and language, pilot tested and validated

### PISA tests students on three different dimensions





## PISA 2015 assessment and analytical framework define these dimensions as (OECD, 2015)

- **Science literacy** is defined as the ability to engage with science-related issues, and with the ideas of science, as a reflective citizen
- Reading literacy is defined as students' ability to understand, use, reflect on and engage with written texts in order to achieve one's goals, develop knowledge and potential, and participate in society
- Mathematical literacy is defined as students' capacity to formulate, employ and interpret mathematics in a variety of contexts. It includes reasoning and using mathematical concepts, procedures, facts and tools to describe, explain and predict phenomenon

## The assessment results for non-OECD countries are not directly

Cross-country comparability of the PISA results is limited

- Often for non-OECD countries in PISA, the student sample
- often for non-OECD countries in PISA, the student sample is chosen from a select regions within that country and hence is not nationally representative
- For example, results reported for China are based on assessments in only four Chinese provinces including Beijing, Shanghai, Jiangsu and Guangdong

comparable with OECD countries in PISA



# PISA: objective, criticism, and recent changes

"The aim with PISA was not to create another layer of top-down accountability, but to help schools and policy makers shift from looking upwards within the bureaucracy towards looking outwards to the next teacher, the next school, the next country."

- Andreas Schleicher, Director for the

Directorate of Education and Skills, OECD

## **PISA's influence**



## **Criticisms of PISA**



## **Changes in PISA**

2015

& 18

2021



- Volante (2017) conducts a cross-cultural analysis which suggests the influence of PISA is growing around the world
- Assessment systems of countries such as Germany and Canada have been developed to mirror the PISA test (Volante et al, 2019)
- Governments often
  juxtapose PISA results
  with other social outcome
  measures such as equity
  in education, social
  mobility or immigrant
  success for policy
  decision (ibid)

- Critics contend that PISA tries to do too much, distorts what is important, and creates an arms race in education (Andreson & Shendruk, 2019)
- PISA creates an overreliance on testing and a tendency to recommend simple solutions for complex problems (*ibid*)
- In 2014, more than 100 academics around the world called for a moratorium on PISA testing (Gaurdian, 2014)

In order to reduce the measurement error, the OECD changed the model on which previous PISA scores were based (Volante et al, 2019)

The test covered new areas such as collaborative problem solving, financial literacy and global competence (ibid)

PISA will include an assessment of creative thinking (OECD, 2019)



# Can student assessments spur reform?

- Whether testing and assessment can be used as tools to leverage systemic improvements in the education system leading to improved learning is a matter of debate
- Detractors contend that high stake tests are inappropriate (Koretz, 2017) and growing trend of student testing has been damaging to schooling (Hout & Elliott, 2011). However, others argue that increased testing is important for improving educational and economic outcomes (World Bank, 2018; Hanushek and Woessmann, 2014)
- Students in school systems, that have an external exit exam combined with local autonomy, perform better on internationally comparable tests (Woessman, 2018)
- On the contrary, cross-country analysis by Bergbauer et al (2018) suggests that autonomy without testing leads to worse performance on the tests which suggests that only informed demand from parents can make a real difference

Brazil's average PISA scores improved (2000-2009)



4%

In Reading

(From 396 in 2000 to 412 in 2009)



8%

**In Mathematics** 

(From 356 in 2003 to 386 in 2009)



3%

**In Science** (390 in 2006 to 405

in 2009

OECD, 2011



## Education reforms in Brazil

Brazil has simultaneously expanded schooling coverage and learning over the past 15 years through a host of educational reforms

- Country's national assessment was benchmarked to PISA and has shown considerable improvement since 2000
- Steep gains achieved since 2005 when the national assessment began testing every student, and the government, media, and civil society groups began actively publicizing the results (OECD, 2011)
- In 2005, Basic Education Development Index was introduced allowing parents to compare school achievement and promotion on a 10-point scale aligned with the country's PISA scores (ibid)
- The country reformed its school funding, educational requirements, and teacher pay and bonuses (OECD, 2015)
- 12 years of schooling was made mandatory, curricula was redesigned and longer school days were promoted (*ibid*)
- The reforms fostered greater accountability, especially in some of the poorest states of Brazil (OECD, 2011)





# Unified District Information System for Education Plus (UDISE+)

- An online first system, it will gradually move towards collecting data in real time
- One of the largest MIS of its kind in the world



18 Lakh Schools



85 Lakh

Teachers



25 Cr Students





**08**UTs

### Features of UDISE+



UDISE+ is envisaged to address the limitations of UDISE making it more robust. It's a result of an extensive consultation process with stakeholders and experts. Important features according to UDISE+ booklet, 2019:

- DCFs were rationalised and online uploading of data was made possible establishing clear traceability
- UDISE+ is hosted on the server of NIC which also has the responsibility of its overall supervision
- Integrates geo-spatial database with UDISE+ data allowing GIS School Mapping
- To ensure accuracy of data, UDISE+ provides for an app for third-party verification of the information
- Emphasises on data analytics with an automated programme generating real time reports for states and UTs on education parameters, and supporting query based reports and charts
- UDISE+ supports descriptive, diagnostic, predictive and prescriptive forms of data analytics

## Limitations of UDISE and need for UDISE+ (UDISE+ booklet, 2019)



- Offline data collection system affecting the quality, reliability and timeliness of the data
- Absence of audit trail led to lack of accountability
- Single data collection form (DCF) for all categories of schools leading to confusion and inconsistencies
- Limited verification of UDISE data and lack of analysis of verification data for remediation
- Over time, coordinating and supervising UDISE became difficult for NIEPA as it lacked the requisite infrastructure, resources and expertise to keep up with increasing number of schools nationwide
- Multiple versions of data collection software used by the many states and UTs



## **MOE Launches DIKSHA** platform In 2017, the Ministry of Education (MOE) launched a digital education portal Digital Infrastructure for Knowledge Sharing, or DIKSHA, to connect teachers and amplify solutions in the realm of their education



Teachers can create, upload, and view digital content relevant to their syllabus, and use it to enhance student learning (and attention)



QR-code imposed textbooks were introduced for students of grade 9 and 10. The QR codes were placed at hard spots identified by subject experts

#### **DIKSHA** in focus



- DIKSHA's objective is to connect teachers across India and enable them to create, share, and verify educational content
- It also provides them with training modules, serving as a one-stop shop for all teacher-related services
- Initially geared towards teachers, access to DIKSHA is not limited to them; any Indian citizen with an email address can view the platform's content (Ramanujam, 2019)
- QR code-enabled textbooks, called Energised Textbooks or ETBs, allow students to access digital content through an internet enabled smartphone
- Each QR code is linked to a DIKSHA-hosted content module, which could be an animation, video or a quiz, to help students learn specific concepts (Ramanujam, 2019)
- ETBs make learning interesting and promotes a culture of self-learning among students (The Hindu, 2020)

## Some snippets of states' adoption of ETBs



- In Andhra Pradesh, ETBs will be used for grade 6 to 10 in English and Telugu, with more than seven million books under publication (Pandey, 2018)
- Maharashtra and Uttar Pradesh are adopting ETBs for all subjects for grade 1 to 10 and grade 1 to 8 respectively (*ibid*)
- In 2018, Tamil Nadu rolled out QR code embedded textbooks for grades 1, 6, and 9 (Ramanujam, 2019)
- Kerala plans to introduce ETBs for grade 8 to 12 in 2021(The Hindu, 2020).



**MOE Launches** 

## **NISHTHA Programme**

National Initiative for School Heads and Teachers' Holistic Advancement

(Centrally Sponsored Scheme of Samagra Shiksha in 2019-20 )

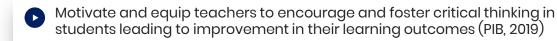


A national mission to improve learning outcomes at the elementary level through an Integrated Teacher Training

## **Objective**







- The functionaries shall be trained on learning outcomes, school based assessment, learner-centred pedagogy, new initiatives in education, addressing diverse needs of children through multiple pedagogies etc (ibid)
- In addition, a MIS for delivery of the training, monitoring and support mechanism will also be integrated with this capacity building initiative (NISHTHA website, 2019)
- Trainings will be conducted directly by 33,120 Key Resource Persons (KRPs). The KRPs will be trained by 120 National Resource Person identified from NCERT, NIEPA, Kendriya Vidyalaya Sangathan, CBSE, NGOs etc (Livemint, 2019)

## Coverage



According to a government press release, NISHTHA aims to build the capacities of around 42 lakh participants in all states and Union Territories (UTs) covering:

- All teachers and heads of schools at the elementary level in all government schools
- Faculty members of State Councils of Educational Research and Training (SCERT)
- District Institute of Education and Training (DIETs)
- Officials and resource persons from Block Resource Centres (BRCs) and Cluster Resource Centres (CRCs)



## NITI Launches

## SATH-E

Sustainable Action For Transforming Human Capital in Education



Aims to systematically reform school education and create model states of transformation



Implemented in three phases over a period of 30 months, the programme is scheduled to conclude in 2020



- NITI Aayog launched SATH-E to identify three model states which could be potential benchmark for school education in India
- Out of 16 states that went through a three-step selection process based on the Challenge Method, three states- Jharkhand, Madhya Pradesh and Odisha- were selected for the project implementation (PIB, 2018)
- SATH-E is implemented in these states through a tripartite agreement which includes state governments, knowledge partners Boston Consulting Group and Piramal Foundation, and NITI Aayog (NITI Aayog Annual Report, 2019-2020)
- A review by National Steering Group of Project SATH-E has found that programme interventions have resulted in an improvement in learning outcomes across all three states (ibid)

## Some critical interventions of SATH-E

(NITI Aayog Annual Report, 2019-2020)

- The implementation of large-scale learning enhancement programmes
- School merger and consolidation
- Teacher recruitment and rationalization
- System-wide training and monitoring programmes
- Strengthening of the management information systems (MIS)
- Boosting competition through district-wise scorecards
- School certification programmes



# Education reforms by Delhi government

Since 2015, Delhi Government has undertaken a host of reforms in school education

- These reforms are constituted of a complementary set of interventions targeted towards different stakeholders in school education. Specifically, the interventions have been targeted towards students, principals and teachers, school community and infrastructure
  - Here we focus only on intervention for students since 2018

## **Curricular reforms for students**



Mission Buniyad Happiness curriculum

Entrepreneurship mindset curriculum

Launched in 2018 with an aim to improve learning levels of students attending grade 3 to 8 in the state government and municipal schools in Delhi (Govt. of Delhi, 2018). Due to substantive improvements in learning levels due to the programme, it was repeated in 2019 (Baruah, 2019).

Focuses on holistic education by including meditation, value education, and mental exercises in the conventional education curriculum from nursery to grade 8 in all Delhi government schools (Govt. of Delhi, 2018).

Implemented in government schools of Delhi from grade 9 to 12 in order to build awareness and knowledge of various aspects of entrepreneurship amongst students. The programme is based on an activity based curriculum developed by SCERT (Education Times, 2019) and includes interaction with Delhi-based entrepreneurs (India Today, 2019)

## **Enabling conditions for reforms**



- Increased budgetary allocation to the education sector; 26% of 2019–20 Delhi budget was allocated to this sector (India Today, 2019)
- Development of school and support infrastructure at scale between 2015– 18 (Outlook, 2019)
- Revival of School
  Management
  Committees (SMCs)
  to engage with the
  community (The
  Hindu, 2020)
- Enhanced training, support and career development opportunities for teachers (ibid)



## **Mission Prerna**

A flagship programme of the government of Uttar Pradesh



Improve the quality of education in **1.6 lakh** schools



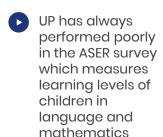
Focus
on basic
teaching skills



Students' learning outcomes



Ensure basic education in grade 1 to 5 by March 2022



Mission Prerna envisages to address the issue of low learning outcomes in UP. Gupta (2020) documents the Mission Prerna process

#### Prerna Lakshya

'Prerna Lakshya' which are grade-wise measurable learning goals are established for Hindi and mathematics. These goals include word identification, reading speed, reading comprehension, number identification and basic arithmetic operations etc

achieve Prerna Lakshya

## Prerna Soochi & Prerna Talika

To mark and track the progress of each child in the grade, teachers will be provided with gradewise Prerna Soochi and Prerna Talika

Prerna Lakshya

#### Prerna Ghoshna

When the Block Education Officer (BEO) is confident that students of their respective block are ready for the Prerna Lakshya, s/he will selfnominate the block through Prerna Ghoshna for an independent third-party evaluation of the learning levels of the children in the block

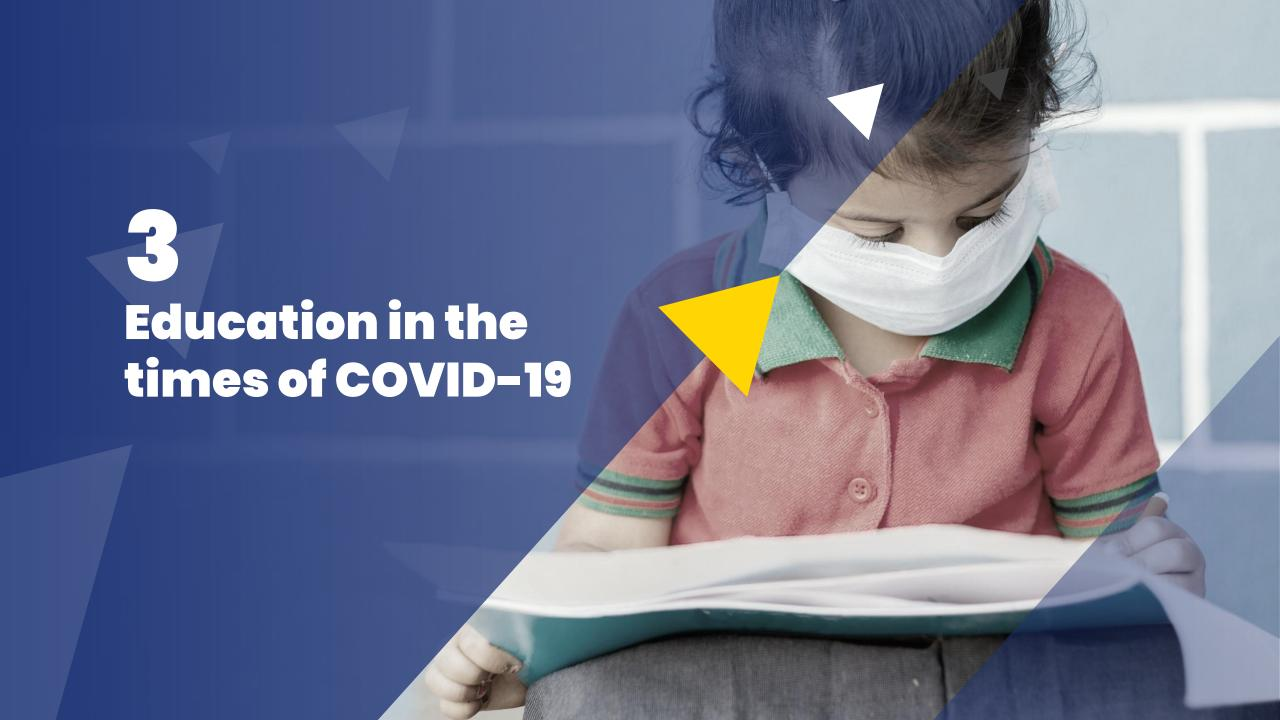
#### **Prerna Block**

The block will be designated Prerna Block contingent on the outcome of the above evaluation

Prerak Block	Prerak District	Prerak Division	Prerak Pradesh
When <b>80%</b> of students in all schools in the block	When all the blocks of the district achieve	When all the districts achieve	

Prerna Lakshya





# **COVID-19 and school** closures worldwide Global monitoring of school closures caused by COVID-19 NationalOpen (Source: Humandata.org, as of 20th July 2020) Global monitoring of school closures due to COVID-19 Country-wide closures in 168 countries Have affected about 1.2 billion learners worldwide Almost 71% of the total enrolled learners

## Potential impact of COVID-19 on education



## World Bank (2020) highlights potential impacts of school closures due to the pandemic on school education:

- While school closures may cause imminent loss of learning in the short term, extended school closures may translate to loss of human capital and diminished economic opportunities over the long term
- Impact on education would be most detrimental in countries with fragile education systems characterised by low learning outcomes, high dropout rates, and low resilience to shocks
- Most vulnerable students are likely to be worst hit by school closures as they have fewer opportunities to learn at home
- Poor households may not have the resources for prolonged childcare or even adequate nutritious food for children in the absence of school meals

### How are countries coping?



- Most countries are exploring options for remote or distance learning and use of other educational resources to mitigate loss of learning (World Bank, 2020)
- This involves capitalizing on work on EdTech that has been evolving in the recent years. However, challenge of equity of access to remote learning resources remain



# COVID-19 spurred online learning in India; challenges to access remain

In wake of school closures due to COVID-19, more than 50 countries have announced plans for implementing distance learning through internet, TV, or radio

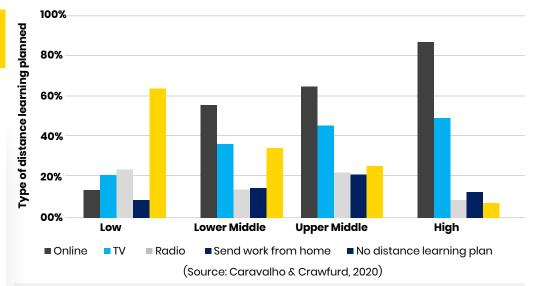
#### India

- School closures due to the lockdown has affected schools' academic cycles, board examination dates and college entrances for the next year
- There is a push towards deploying technology for instructional purposes
- Online learning portals such as SWAYAM or E-Pathshala and the integration of traditional distance education programmes via internet have taken centre stage

## **Challenges of online learning**



- Online learning is the most common form of distance learning emerging as countries transition to remote learning strategies. However, access to internet is a key challenge
- Less than **40%** households in low and lower-middle income countries have access to internet (Carvalho & Hares, 2020)
- Tech-intensive bridging solutions have limited reach, especially among government and elementary school students (Choudhary, 2020)
- The reach of EdTech solutions might further decline if the pandemic is accompanied by an economic shock, as low income households might not be able to afford internet packages



## Whether a country has announced plans for distance learning is highly correlated with income

- 85% of high-income countries have announced plans for distance learning opportunities, compared to just 15% of low-income countries.
- In sub-Saharan Africa, only 4 out of 30+ countries that implemented mass closures have announced distance learning plans for primary and secondary education; these are Kenya, Senegal, Seychelles, and South Africa







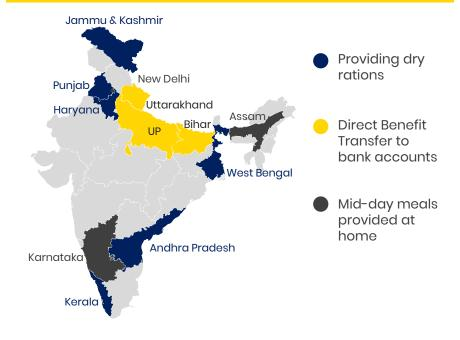
All primary and upper - primary students in government, government - aided and local body schools, several school types under Sarva Shiksha Abhiyan, and National Child Labour Project (NCLP) schools run by Ministry of Labour are eligible for the MDM scheme



In view of school closures due to COVID-19, the union ministry has asked states and UTs to provide cooked mid-day meals or a food security allowance to all eligible students during school closures

## Disruption of mid-day meals and response of some states (March/April 2020)





## Operationalisation of the distribution of mid-day meals



- For the distribution dry rations for mid-day meals, many state governments have relied on the services of teachers, anganwadi workers, and volunteers
- Reports suggest that provision of cooked midday meals has been challenging for states



# Response of Indian states to disruptions in education due to COVID-19 lockdown

## Response of Centre and State Governments



## Structural issues limiting efficacy of EdTech



- Online learning, through virtual classes, phone-apps and/or web-based educational portals, has become key strategy by states to provide learning at home during school closures due to COVID-19
- In May 2020, the finance minister announced **PM eVidya** programme for multimode access to digital/ online education which, amongst other initiatives, will include one earmarked TV channel for each grade from 1 to 12 (Times of India, 2020)
- Cognizant of the issue of access, states have augmented their online learning initiatives with radio and TV based programmes, SMS, and IVRs
- WhatsApp has become an important medium for learning in many states where teachers engage with students and their parents through voice and text messages, including conducting assessments through the app

- Access to electricity, computer and smartphone is limited with significant variations across states in India
- NSSO Report on Education (2017-18) indicates that 24% of Indian households have an internet facility. Moreover, only 8% of all households with members aged between five and 24 years have both a computer and an internet connection (Kundu, 2020)
- Large gender disparities in access to internet- 67% men had access to internet whereas this number was only 33% for women (Kala, 2019)
- Online teaching requires a skill set that is not a part of current teacher training curriculum. Thus, a large proportion of current teachers are inept at imparting online learning
- Adapting to online education is easier for English medium schools relative to schools with vernaculars as medium of instruction which comprise a large proportion of total schools in India (Kalra, 2020)

How private schools adopted EdTech in responding to school closures?



Similar to states' response, many private schools across the country have moved to online or virtual classes which take place through Google Meet, Zoom, WebEx or other web-based platforms



Reports suggest that there is a large variation amongst schools in the quality of content delivered through the virtual classes ranging from structured classes to just sharing PowerPoint presentations with the students



Teachers from private schools working with limited access to digital infrastructure are using Whatsapp to engage with students and parents



# States leveraged digital, TV and radio to mitigate learning loss; some case studies\*

#### **Madhya Pradesh**

#### **DigiLEP**

#### Digital Learning Enhancement Program

Provides learning opportunities for students in grade 1 to 12 over WhatsApp covering all competencies for major subjects. WhatsApp architecture has been designed to operationalise this programme

#### **CM Rise**

Digital teacher training programme through DIKHSA

#### **Top Parent App**

The app, which in turn hosts three high quality edtech apps for early grade children, allows parents to track the child's performance and contribute towards their education

#### **Radio School**

A state-wide programme, launched in collaboration with All India Radio, is broadcasted for one hour each day and covers stories and academic programs focused on grades 1-8

#### DD MP - Classroom

Partnered with DD MP to telecast special educational TV program, "Class Room" for grade 10 and 12. This programme is aired twice-a-day, five days a week (Times of India, 2020)

#### **Uttar Pradesh**

Gupta (2020) documents that Uttar Pradesh is taking a multi-pronged approach with following elements:

#### e-Pathshala

Through e-Pathshala, the state government is disseminating educational content among students through smartphones. To do so, it is leveraging the existing network of WhatsApp groups at district, block and school levels

#### **DIKSHA**

Intensify the usage of content uploaded on DIKSHA platform. Three featured content categories in the Diksha app include TicTac Learn, Khan Academy, and content from Pratham Education Foundation

#### **Top Parent App**

Use of Top Parent App and the three high-quality edtech apps such as Chimple, Math Masti and Bolofor early grade children is being encouraged

#### **DD-UP**

For students without access to smartphones, educational content is being disseminated through DD-UP, All India Radio, and community radio

#### Kerala

Response coordinated through government's Kerala Infrastructure and Technology for Education (KITE) initiative. Jinoy Jose P (2020) documents the state's approach:

#### Online training

Conducted five - day online training for **81,000** primary school teachers to refresh their digital skills

#### Avadikala Santhoshangal

(Happy Vacation times)

A programme under which online edutainment content was released on state's SAMAGRA resource porta, with its phase I focusing on grade 5 to 9

#### Akshara Vriksham

(Tree of Letters)

A programme that aims to collect, curate and publish creative content such as stories, poems and articles created by the students. SCERT selected the best entries later to be published as a book

#### **KITE's Victers TV**

Special programmes are aired on KITE's Victers TV channel delivered through DTH. In addition, KITE also provides a MOOC for flexible training of teachers



<sup>\*</sup> States discussed here are not necessarily representative of the range of education responses of all Indian states and UTs. Case studies are based on information from publicly available sources and discussions with relevant stakeholders. Not to be construed as comprehensive coverage of the state's education response to COVID19.

- Azam, M. & Kingdon, G. (2015). Assessing teacher quality in India. Journal of Development Economics.
   <a href="https://www.sciencedirect.com/science/article/abs/pii/S0304387815000802?via">https://www.sciencedirect.com/science/article/abs/pii/S0304387815000802?via</a>
   <a href="https://www.sciencedirect.com/science/article/abs/pii/S0304387815000802?via">https://www.sciencedirect.com/science/article/abs/pii/S0304387815000802?via</a>
   <a href="https://www.sciencedirect.com/science/article/abs/pii/S0304387815000802?via">https://www.sciencedirect.com/science/article/abs/pii/S0304387815000802?via</a>
- Andreson, J. & Shendruk, A. (2019, December 3). The best students in the world, charted. Quartz. <a href="https://qz.com/1759506/pisa-2018-results-the-best-and-worst-students-in-the-world/">https://qz.com/1759506/pisa-2018-results-the-best-and-worst-students-in-the-world/</a>
- (2019, December 15). Andhra Pradesh govt to enact law on education medium. Economic Times. <a href="https://economictimes.indiatimes.com/news/politics-and-nation/andhra-pradesh-govt-to-enact-law-on-education-medium/articleshow/72668836.cms?from=mdr">https://economictimes.indiatimes.com/news/politics-and-nation/andhra-pradesh-govt-to-enact-law-on-education-medium/articleshow/72668836.cms?from=mdr</a>
- Ahmad, S. (2019, March 25). AAP govt fixed a broken state schooling system, but glitches remain. Outlook India.
  <a href="https://www.outlookindia.com/magazine/story/india-news-a-for-aaplause-b-for-boos/301297">https://www.outlookindia.com/magazine/story/india-news-a-for-aaplause-b-for-boos/301297</a>
- Aslam, M., & Kingdon, G. (2011). What can teachers do to raise pupil achievement? *Economics of Education Review*, 30(3), 559–574.
- Bhattacharjea, S., Wadhwa, W., & Banerji, R. (2011). Inside primary schools. A study of teaching and learning in rural India. ASER. http://img.asercentre.org/docs/Publications/Inside\_Primary\_School/Report/tl\_study\_print\_ready\_version\_oct\_7\_2011. pdf
- Bruns, B., Evans, D. & Luque, J. (2012). Achieving World-Class Education in Brazil: The Next Agenda. The World Bank. https://elibrary.worldbank.org/doi/10.1596/978-0-8213-8854-9
- Bergbauer, A. B., Hanushek, E. A., & Woessmann, L. (2018). Testing (No. w24836). National Bureau of Economic Research.
- Bandhopadhyay, D.M. (2015). Present status of infrastructure facilities in schools in India: From national and state level perspective. New Delhi: National

- University of Educational Planning and Administration.
- Beuchert, L., Humlum, M. K., Nielsen, H. S., & Smith, N. (2018). The short-term effects of school consolidation on student achievement: Evidence of disruption?. Economics of Education Review, 65, 31-47.
- Bordoloi, M. & Shukla, R. (2019). School Consolidation in Rajasthan Implementation and Short-Term Effects. Centre for Policy Research. <a href="https://cprindia.org/research/papers/school-consolidation-rajasthan-implementation-and-short-term-effects">https://cprindia.org/research/papers/school-consolidation-rajasthan-implementation-and-short-term-effects</a>
- Baruah, S. (2019, February 1). Delhi: Jump in math and reading levels after Mission Buniyaad. Indian Express. <a href="https://indianexpress.com/article/education/delhi-year-end-assessment-of-classes-3-to-8-5563666/">https://indianexpress.com/article/education/delhi-year-end-assessment-of-classes-3-to-8-5563666/</a>
- Barrett, A. et al. (2007). Initiatives to improve the quality of teaching and learning: a review of recent literature. Background paper prepared for the Education for All Global Monitoring Report 2008 'Education for All by 2015: will we make it?'
- (2011). Chapter 8, Brazil: Encouraging Lessons from a Large Federal System of Strong Performers and Successful Reformers in Education: Lessons from PISA for United States. OECD. <a href="http://www.oecd.org/pisa/pisaproducts/46581300.pdf">http://www.oecd.org/pisa/pisaproducts/46581300.pdf</a>
- Chetty, R., Friedman N. J., & Rockoff, J.E. (2014). "Measuring the Impacts of Teachers II: Teacher Value-Added and Student Outcomes in adulthood". American Economic Review, 104 (9): 2633-79.
- Chopra, R. (2016, May 29). The exam factor: Why RTE's no-detention provision is on test. Indian Express. <a href="https://indianexpress.com/article/education/right-to-education-detention-policy-hrd-ministry-2823782/">https://indianexpress.com/article/education/right-to-education-detention-policy-hrd-ministry-2823782/</a>
- Choudhary, R. (2020, April 16). COVID-19 Pandemic: Impact and strategies for education sector in India. Economic Times.
   <a href="https://government.economictimes.indiatimes.com/news/education/covid-19-pandemic-impact-and-strategies-for-education-sector-in-india/75173099">https://government.economictimes.indiatimes.com/news/education/covid-19-pandemic-impact-and-strategies-for-education-sector-in-india/75173099</a>



- Carvalho, S., & Hares, S. (2020, March 30). More from Our Database on School Closures: New Education Policies May Be Increasing Educational Inequality. Centre for Global Development. <a href="https://www.cgdev.org/blog/more-our-database-school-closures-new-education-policies-may-be-increasing-educational">https://www.cgdev.org/blog/more-our-database-school-closures-new-education-policies-may-be-increasing-educational</a>
- Caravalho, S., & Crawfurd, L., (2020, March 25). School's Out: Now What?. Centre for Global Development. <a href="https://www.cgdev.org/blog/schools-out-now-what">https://www.cgdev.org/blog/schools-out-now-what</a>
- Koretz, D. (2017). The Testing Charade: Pretending to Make Schools Better. United States of America: The University of Chicago Press Chicago and London
- (2019, April 8). Delhi government to implement Entrepreneurship Mindset curriculum in 1,022 schools. Education Times. https://www.educationtimes.com/article/65779767/70179183/Delhi-government-to-implement-Entrepreneurship-Mindset-curriculum-in-1022-schools.html#gsc.tab=0
- (2019, September 18). Delhi govt's entrepreneurship curriculum to deal with joblessness, economic slowdown: Manish Sisodia. India Today. https://www.indiatoday.in/education-today/news/story/delhi-govt-s-entrepreneurship-curriculum-to-deal-with-joblessness-economic-slowdown-manish-sisodia-1600321-2019-09-18
- (2019, February 27). Delhi budget 2019-20: Highest share of 26% allocated to education sector. India Today. <a href="https://www.indiatoday.in/education-today/news/story/-delhi-budget-2019-20-highest-share-of-26-allocated-to-education-sector-1466163-2019-02-27#:~:text=The%20government%20has%20allocated%2026,total%20budget%20to%20education%20sector.&text=Delhi%20budget%202019%2D20%20was%20announced%20by%20Manish%20sisodia%20at,total%20budget%20to%20education%20sector.</a>

- 2015 and beyond: Delhi Education Revolution. Directorate of Education, Government of NCT of Delhi.
   <a href="http://www.edudel.nic.in/welcome\_folder/delhi\_education\_revolution.pdf">http://www.edudel.nic.in/welcome\_folder/delhi\_education\_revolution.pdf</a>
- (2015, November). Education Policy Outlook: Brazil. OECD. http://www.oecd.org/education/Brazil-country-profile.pdf
- (2018). Education Statistics at a Glance. Ministry of Human Resource Development, Department of School Education & Literacy Statistics Division, New Delhi <a href="https://mhrd.gov.in/sites/upload\_files/mhrd/files/statistics-new/ESAG-2018.pdf">https://mhrd.gov.in/sites/upload\_files/mhrd/files/statistics-new/ESAG-2018.pdf</a>
- Gove, A., & Dubeck, M. M. (2016). Assess reading early to inform instruction, improve quality, and realize possibilities. Annual review of comparative and international education, 81-88.
- Gertler, P., Heckman, J., Pinto, R., Zanolini, A., Vermeersch, C., Walker, S., Chang, S. M., & Grantham-McGregor, S. (2014, May 30). Labor market returns to an early childhood stimulation intervention in Jamaica. Science (New York, N.Y.), 344(6187), 998-1001. https://doi.org/10.1126/science.1251178
- Gupta, S. (2020, March 19). Look beyond Adityanath's saffron robe. His govt is revolutionising UP's primary education. The Print. <a href="https://theprint.in/opinion/look-beyond-adityanaths-saffron-robe-his-govt-is-revolutionising-ups-primary-education/383509/">https://theprint.in/opinion/look-beyond-adityanaths-saffron-robe-his-govt-is-revolutionising-ups-primary-education/383509/</a>
- Gupta, S. (2020, April 16). CM Adityanath's 5-step plan for UP students under lockdown that other states can emulate. The Print.
  <a href="https://theprint.in/opinion/cm-adityanaths-5-step-plan-for-up-students-under-lockdown-that-other-states-can-emulate/402610/">https://theprint.in/opinion/cm-adityanaths-5-step-plan-for-up-students-under-lockdown-that-other-states-can-emulate/402610/</a>
- Glewwe, P., Hanushek, E.A., Humpage, S., & Ravina, R. (2013). Education Policy in Developing Countries. Chapter: School Resources and Educational Outcomes in Developing Countries: A Review of the Literature from 1990 to 2010. University of Chicago Pressloui



- Hout & Elliott. (2011). National Research Council. (2011). Incentives and test-based accountability in education. National Academies Press.
- Hanushek, Eric & Schwerdt, Guido & Wiederhold, Simon & Woessmann, Ludger. (2014). Returns to Skills around the world: evidence from PIAAC. European Economic Review. 73. 10.1016/j.euroecorev.2014.10.006. (Hanushek, E., Schwerdt, G., Wiederhold, S., & Woessmann, L.)
- (2019, August 22). HRD Ministry launches NISHTHA to train over 42 lakh teachers. Livemint. https://www.livemint.com/news/india/hrd-ministry-launches-nishthato-train-over-42-lakh-teachers-1566450935178.html
- Ibid
- The Right of Children to Free and Compulsory Education (Second Amendment) Bill, 2017. Indian Parliament, Bill No. 166 of 2017. <a href="http://164.100.47.4/billstexts/lsbilltexts/asintroduced/166\_2017\_LS\_Eng.pdf">http://164.100.47.4/billstexts/lsbilltexts/asintroduced/166\_2017\_LS\_Eng.pdf</a>
- (2019, January 28). India to participate in PISA in 2021. Business Standard.
   https://www.business-standard.com/article/pti-stories/india-to-participate-in-pisa-in-2021-119012801243\_1.html
- Ludwig, J., & Miller, D. L. (2007, February 1). Does Head Start Improve Children's Life Chances? Evidence from a Regression Discontinuity Design. The Quarterly Journal of Economics, Volume 122, Issue 1, Pages 159208, https://doi.org/10.1162/qjec.122.1.159
- Heckman, J. J. (2012). Chapter: Case for Investing in Young Children. Defending Childhood: Keeping the Promise of Early Education. New York: Teachers College Press
  - https://books.google.co.in/books?hl=en&lr=&id=Jm7N\_ME5K9gC&oi=fnd&pg=PA235&ots=F8Thele3wE&sig=UwdFzKJjZSt5OlnUWRHnlE85NIE#v=onepage&q&f=false
- Jose, P. J. (2020, May 5). KITE Corona and Kerala. The Hindu Business Line. https://www.thehindubusinessline.com/specials/india-file/kite-corona-and-kerala/article31503987.ece

- Jha, S. (2020, May 8). MP: State education department collaborates with Doordarshan to telecast educational programmes for class 10 and 12. Times of India. <a href="https://timesofindia.indiatimes.com/city/bhopal/mp-state-education-department-collaborates-with-doordarshan-to-telecast-educational-programmes-for-class-10-and-12/articleshow/75634213.cms">https://timesofindia.indiatimes.com/city/bhopal/mp-state-education-department-collaborates-with-doordarshan-to-telecast-educational-programmes-for-class-10-and-12/articleshow/75634213.cms</a>
- Kidwai, H., Burnette, D., Rao, S., Nath, S., Bajaj, M., & Bajpai, N. (2013). In-service teacher training for public primary schools in rural India findings from district Morigaon (Assam) and district Medak (Andhra Pradesh).
- Karoly, L.A. et al. (1998). Investing in our children: what we know and don't know about the costs and benefits of early childhood interventions. Washington D.C.:RAND <a href="https://www.rand.org/content/dam/rand/pubs/monograph\_reports/1998/MR898.pdf">https://www.rand.org/content/dam/rand/pubs/monograph\_reports/1998/MR898.pdf</a>
- Kaul, V., Bhattacharjea, S., Chaudhary, A. B., Ramanujan, P., Banerji, M., & Nanda, M. (2017). The India Early Childhood Education Impact Study. New Delhi. UNICEF.
- Kundu, P. (2020, May 5). Indian education can't go online only 8% of homes with young members have computer with net link. Scroll. <a href="https://scroll.in/article/960939/indian-education-cant-go-online-only-8-of-homes-with-school-children-have-computer-with-net-link">https://scroll.in/article/960939/indian-education-cant-go-online-only-8-of-homes-with-school-children-have-computer-with-net-link</a>
- Kala, R.R. (2019, September 27). High gender disparity among internet users in India. Financial Express. <a href="https://www.financialexpress.com/industry/high-gender-disparity-among-internet-users-in-india/1718951/">https://www.financialexpress.com/industry/high-gender-disparity-among-internet-users-in-india/1718951/</a>
- Kalra, S. (2020, May 4). Lack of regional language content, infrastructure: Online education double trouble for hinterlands. Indian Express.
  <a href="https://indianexpress.com/article/education/lack-of-regional-language-content-infrastructure-online-education-double-trouble-for-hinterlands-6360040/">https://indianexpress.com/article/education/lack-of-regional-language-content-infrastructure-online-education-double-trouble-for-hinterlands-6360040/</a>
- Kingdon, G.G. (2006). Teacher characteristics and student performance in India: a pupil fixed effects approach. Global Poverty Research Group Working Paper 59 http://economics.ouls.ox.ac.uk/14026/1/gprg-wps-059.pdf



- (2018). Learning to realize education's promise. World Development Report. The World Bank. <a href="https://www.worldbank.org/en/publication/wdr2018">https://www.worldbank.org/en/publication/wdr2018</a>
- Lee, M., Louis, K. S., & Anderson, S. (2012). Local education authorities and student learning: the effects of policies and practices. *School Effectiveness and School Improvement*, 23 (2), 133–158.
- Lloyd, C.B. & J. Young. (2009). New Lessons: The Power of Educating Adolescent Girls, Population Council. https://www.popcouncil.org/uploads/pdfs/2009PGY\_NewLessons.pdf
- Menon, S. (2014). Language and literacy learning in early years: what should it look like? Learning Curve, (22), 50-53.
- Menon, S., Krishnamurthy, R., Kutty, S., Apte, N., Basargekar, A., Subramaniam, S., & Modugala, M. (2017). Literacy Research in Indian Languages (LiRIL): Research report of a Study of Literacy Acquisition in Kannada and Marathi (2013-2016).
- National Education Policy, 2020. https://www.mhrd.gov.in/sites/upload\_files/mhrd/files/NEP\_Final\_English\_0.pdf
- Muralidharan, K. & Prakash, N. (2017). Cycling to school: increasing secondary school enrollment for girls in India. American Economic Journal: Applied Economics, 9 (3): 321-50. DOI: 10.1257/app.20160004
- Mahapatra, S. K. (2016). Accessibility and Quality Education of Persons with Disabilities in India: An Open Schooling Perspective.
  <a href="https://www.researchgate.net/profile/Sukanta\_Mahapatra2/publication/318387">https://www.researchgate.net/profile/Sukanta\_Mahapatra2/publication/318387</a>
  <a href="https://www.res
- M., Sateesh & Sekher, T V. (2014). Factors leading to school dropouts in India: an analysis of National Family Health Survey-3 data. International Journal of Research & Method in Education. 4. 75-83. 10.9790/7388-04637583.

- Mody A. (2019, November 18). The false allure of English-medium schooling. The Hindu. <a href="https://www.thehindu.com/opinion/op-ed/the-false-allure-of-english-medium-schooling/article30000571.ece">https://www.thehindu.com/opinion/op-ed/the-false-allure-of-english-medium-schooling/article30000571.ece</a>
- Mehta N. (2019, March 1). India choosing to benchmark itself on PISA a massive signal ... it says India wants to be measured globally. Times of India. <a href="https://timesofindia.indiatimes.com/blogs/academic-interest/india-choosing-to-benchmark-itself-on-pisa-a-massive-signal-probably-our-pisa-colleagues-celebrating-more-than-india/">https://timesofindia.indiatimes.com/blogs/academic-interest/india-choosing-to-benchmark-itself-on-pisa-a-massive-signal-probably-our-pisa-colleagues-celebrating-more-than-india/</a>
- (2019, November 18). Ministry of HRD has launched NISHTHA Programme to improve learning outcomes at Elementary level through a massive Teacher Training Programme: Dr.
- Ramesh Pokhriyal 'Nishank'. Press Information Bureau. Government of India. https://mhrd.gov.in/sites/upload\_files/mhrd/files/lu196.pdf
- (2020, April 10). Madhya Pradesh government launches 'Top Parent App'; students can study at home. <a href="https://hindi.news18.com/news/career/mp-government-launched-top-parent-app-children-will-be-able-to-study-at-home-3003163.html">https://hindi.news18.com/news/career/mp-government-launched-top-parent-app-children-will-be-able-to-study-at-home-3003163.html</a> (TRANSLATED THE HEADLINE TO ENGLISH)
- Nakajima, M., Kijima, Y. & Keijiro, O. (2018). Is the learning crisis responsible for school dropout? A longitudinal study of Andhra Pradesh, India. International Journal of Educational Development, vol. 62, issue C, p. 245-253. <a href="https://EconPapers.repec.org/RePEc:eee:injoed:v:62:y:2018:i:c:p:245-253">https://EconPapers.repec.org/RePEc:eee:injoed:v:62:y:2018:i:c:p:245-253</a>.
- NITI Aayog. (2019). NITI Aayog Annual Report 2019-2020. Niti Aayog. https://niti.gov.in/sites/default/files/2020-02/Annual\_Report\_2019-20.pdf
- NITI Aayog. (2019). The School Education Quality Index (SEQI). https://niti.gov.in/sites/default/files/2019-09/seqi\_document.pdf
- (2019, December 15). New AP law to replace Telugu with English as teaching language in schools. Business Standard. <a href="https://www.business-standard.com/article/pti-stories/ap-govt-to-enact-law-on-education-medium-119121500237\_1.html">https://www.business-standard.com/article/pti-stories/ap-govt-to-enact-law-on-education-medium-119121500237\_1.html</a>



- (2018, March 19). NITI Aayog Released SATH-Education Roadmaps 2018-2020 on 17 March 2018. Press Information Bureau. https://pib.gov.in/Pressreleaseshare.aspx?PRID=1525111
- NISHTHA: National Initiative for School Heads' and Teachers' Holistic Advancement. 'n.d.' Ministry of Human Resource Development. <a href="https://itpd.ncert.gov.in/mod/page/view.php?id=504">https://itpd.ncert.gov.in/mod/page/view.php?id=504</a>
- OECD. (2016). Education in Colombia, Reviews of National Policies for Education:
   OECD Publishing. https://doi.org/10.1787/9789264250604-en.https://doi.org/10.1787/9789264250604-en.
- (2014, May 6). OECD and Pisa tests are damaging education worldwide academics. The Guardian.
   <a href="https://www.theguardian.com/education/2014/may/06/oecd-pisa-tests-damaging-education-academics">https://www.theguardian.com/education/2014/may/06/oecd-pisa-tests-damaging-education-academics</a>
- Singh, R. (2013). Professional development of teachers: need of the hour. Young Lives India Policy Brief <a href="https://www.younglives.org.uk/sites/www.younglives.org.uk/files/3aAoZmcBS2.p">https://www.younglives.org.uk/sites/www.younglives.org.uk/files/3aAoZmcBS2.p</a> df
- Puppala, A. (2018, September 22). Teachers spend only 19.1 per cent time teaching. Deccan Chronicle.
  <a href="https://www.deccanchronicle.com/nation/current-affairs/220918/teachers-spend-only-191-per-cent-time-teaching.html">https://www.deccanchronicle.com/nation/current-affairs/220918/teachers-spend-only-191-per-cent-time-teaching.html</a>
- Pandey, N. (2018, June 16). From this academic session, school textbooks to turn smarter with QR codes. Hindustan Times.
  <a href="https://www.hindustantimes.com/education/from-this-academic-session-school-textbooks-to-turn-smarter-with-qr-codes/story-2FcRTWwPHrg7qeWzCH64Hl.html">https://www.hindustantimes.com/education/from-this-academic-session-school-textbooks-to-turn-smarter-with-qr-codes/story-2FcRTWwPHrg7qeWzCH64Hl.html</a>

- (2020, May 19). PM eVidya programme: big push for online courses to ensure edu doesn't suffer. Times of India. <a href="https://timesofindia.indiatimes.com/home/education/news/pm-e-vidya-programme-big-push-for-online-courses-to-ensure-edu-doesnt-suffer/articleshow/75825888.cms">https://timesofindia.indiatimes.com/home/education/news/pm-e-vidya-programme-big-push-for-online-courses-to-ensure-edu-doesnt-suffer/articleshow/75825888.cms</a>
- OECD. (2017, August 31). PISA 2015 Assessment and Analytical Framework. Science, Reading, Mathematic, Financial Literacy and Collaborative Problem Solving. Paris: OECD Publishing. https://doi.org/10.1787/9789264281820-en.
- (2019, April) PISA 2021 Creative Thinking Framework (Third Draft). OECD. <a href="https://www.oecd.org/pisa/publications/PISA-2021-creative-thinking-framework.pdf">https://www.oecd.org/pisa/publications/PISA-2021-creative-thinking-framework.pdf</a>
- (2020, February 26). *QR codes in all textbooks for classes 8 to 12 next year.* The Hindu. <a href="https://www.thehindu.com/news/national/kerala/qr-codes-in-all-textbooks-for-classes-8-to-12-next-year/article30924104.ece">https://www.thehindu.com/news/national/kerala/qr-codes-in-all-textbooks-for-classes-8-to-12-next-year/article30924104.ece</a>
- Ramanujam, A. (2019, December 16). DIKSHA: The Long-Awaited Antidote to India's Education Crisis?. The Bastion Development in Depth. <a href="https://thebastion.co.in/politics-and/diksha-the-long-awaited-antidote-to-indias-education-crisis/#:~text=Although%20the%20platform%20was%20initially,nothing%20more%20than%20a%20smartphone.">https://thebastion.co.in/politics-and/diksha-the-long-awaited-antidote-to-indias-education-crisis/#:~text=Although%20the%20platform%20was%20initially,nothing%20more%20than%20a%20smartphone.
- Rana, C. (2019, December 4). Explained: What is PISA test and why is it significant?. Indian Express.
   <a href="https://indianexpress.com/article/explained/explained-what-is-pisa-test-and-why-is-it-significant-6147829/">https://indianexpress.com/article/explained/explained-what-is-pisa-test-and-why-is-it-significant-6147829/</a>
- Rajagopalan, S., & Agnihotri, V. (2014). Establishing Benchmarks of Student Learning (Rep.). Educational Initiatives and Michael & Dell Foundation. doi:https://www.eiindia.com/newElWebsite/eiasset/pdf/Establishing-Benchmarks-of-Student-Learning-Final.pdf



- Rea, D., & Burton, T. (2020). New Evidence On The Heckman Curve. Journal of Economic Surveys, 34(2), 241-262
- Sajjad, H., Iqbal, M., Siddiqui, M. & Siddiqui, L. (2012). Socio-Economic Determinants of Primary School Dropout: Evidence from South East Delhi, India. European Journal of Social Sciences. 30. 1450-2267.
- Sharma, K. (2019, November 7). India prepares hard for global student assessment test — last time it finished in bottom two. The Print. <a href="https://theprint.in/india/education/india-prepares-hard-for-pisa-global-student-assessment-test-last-time-it-finished-in-bottom-2/316843/">https://theprint.in/india/education/india-prepares-hard-for-pisa-global-student-assessment-test-last-time-it-finished-in-bottom-2/316843/</a>
- Sharma, S. (2020, February 12). The Delhi model of education. The Hindu. https://www.thehindu.com/opinion/op-ed/the-delhi-model-of-education/article30796187.ece
- Shukla, R. (2019, October 15). School Consolidation: Catalyst for Change or an Inequitable Policy?. Centre for Policy Research.
   <a href="https://www.cprindia.org/news/school-consolidation-catalyst-change-or-inequitable-policy">https://www.cprindia.org/news/school-consolidation-catalyst-change-or-inequitable-policy</a>
- (2020, April 1). State Education Center and AIR start unique Radio School in Madhya Pradesh. News Services Division, All India Radio. http://www.newsonair.com/Main-News-Details.aspx?id=384348
- Thomas, W. P., & Collier, V. (2002). A national study of school effectiveness for language minority students' long-term academic achievement. UC Berkeley: Center for Research on Education, Diversity and Excellence. <a href="https://escholarship.org/uc/item/65j213pt">https://escholarship.org/uc/item/65j213pt</a> (added this on my own pls check if it is correct)
- (2019, April). Guidelines for design and implementation of early learning programmes. UNICEF-LLF
- (2019, April). *UDISE+ Booklet*. Ministry of Human Resource Development. http://164.100.77.133/informationDetails.action?fileId=4#

- Vygotsky, L. S. (1978). Socio-cultural theory. Mind in society. The development of higher psychological processes. Massachusetts: Harvard University Press <a href="http://csieme.us/documents/Example-Annotated-Bib.pdf">http://csieme.us/documents/Example-Annotated-Bib.pdf</a>
- Volante, L. (Ed.). (2017). The PISA effect on global educational governance. New York: Routledge <a href="https://doi.org/10.4324/9781315440521">https://doi.org/10.4324/9781315440521</a>
- Woessmann, L. (2018). Central exit exams improve student outcomes. IZA World of Labor, Institute of Labor Economics (IZA)
- Volante, L., Jerrim, J., Ritzen. J., & Schnepf, S. (2019, April 17). New global testing standards will force countries to revisit academic rankings. The Conversation. <a href="https://theconversation.com/new-global-testing-standards-will-force-countries-to-revisit-academic-rankings-115199">https://theconversation.com/new-global-testing-standards-will-force-countries-to-revisit-academic-rankings-115199</a>
- (August, 2012). Vision of teacher education in India, quality and regulatory perspective. Volume 1. Ministry of Human Resources Development.
   <a href="https://mhrd.gov.in/sites/upload\_files/mhrd/files/document-reports/JVC%20Vol%201.pdf">https://mhrd.gov.in/sites/upload\_files/mhrd/files/document-reports/JVC%20Vol%201.pdf</a>
- Walker, S.P., Chang, S.M., Vera-Hernández, M., Grantham-McGregor, S. (2011). Early childhood stimulation benefits adult competence and reduces violent behavior. American Academy of Pediatrics;127(5):849-857. doi:10.1542/peds.2010-2231
- (2020, July 24). World Bank Education and COVID-19. The World Bank. <a href="https://www.worldbank.org/en/data/interactive/2020/03/24/world-bank-education-and-covid-19">https://www.worldbank.org/en/data/interactive/2020/03/24/world-bank-education-and-covid-19</a>
- Yadav, M. (2014). Role of Mother Tongue in Second Language Learning. International Journal of Research. 11. 572-582





## Contributors

Mayank Bhushan Pratibha Joshi Sudhanshu Sharma

## **Acknowledgments**

We are grateful to colleagues at the Central Square Foundation (CSF) for many insightful discussions. We would especially like to thank Bikkrama Daulet Singh, Shaveta Sharma-Kukreja, Dr Jayshree Oza, and Praveen Khanghta for their advice and close engagement throughout the course of this report. Special thanks to Pallavi Jhingran for key inputs, and Tanvi Bhambry and Devika Grover, for excellent data support. We are thankful to Dhir Jhingran, Pranav Kothari, Steve Cantrell, and Shailendra Sharma for valuable inputs and suggestions. All errors are our own.

For any queries, suggestions, comments or corrections, please write to us at csf.research@centralsquarefoundation.org